CLOSED CIRCUIT COOLER MODEL# ESW4 12-26J18-SF NTS

EVAPCO, INC. EVAPCO



WX412182412F-DRA-ST

8/27/2025

NOTES:

1. (M)- FAN MOTOR LOCATION

2. HÉAVIEST SECTION IS COIL SECTION

3. MPT DENOTES MALE PIPE THREAD FPT DENOTES FEMALE PIPE THREAD BFW DENOTES BEVELED FOR WELDING **GVD DENOTES GROOVED** FLG DENOTES FLANGE

4. +UNIT WEIGHT DOES NOT INCLUDE ACCESSORIES (SEE ACCESSORY DRAWINGS)

5. 3/4" [19MM] DIA. MOUNTING HOLES. REFER TO RECOMMENDED STEEL SUPPORT DRAWING

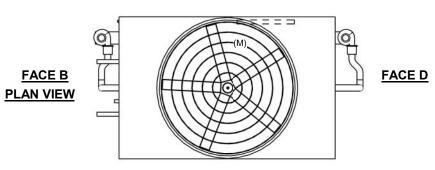
6. MAKE-UP WATER PRESSURE 20 psi MIN [137 kPa], 50 psi MAX [344 kPa]

7. DIMENSIONS LISTED AS FOLLOWS: **ENGLISH FT-IN** [METRIC] [mm]

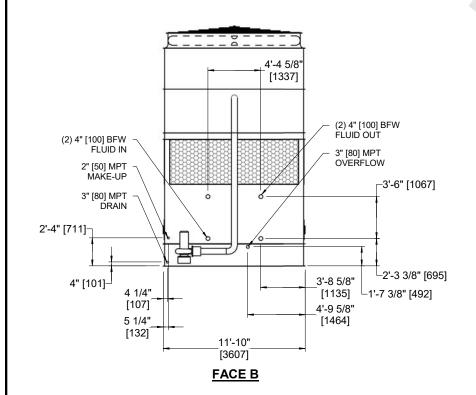
8. \* - APPROXIMATE DIMENSIONS DO NOT USE FOR PRE-FABRICATION OF CONNECTING PIPING

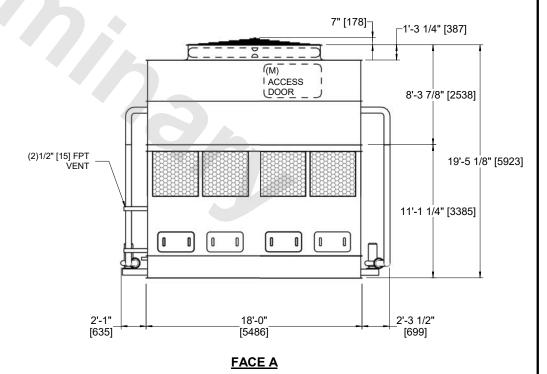


SERIAL#



**FACE A** 





HEAVIEST SECTION

WEIGHT