CLOSED CIRCUIT COOLER ESW4 12-23M12-SP

EVAPCO, INC. Evapeo



WX412122406P-DRA-ST

SERIAL#

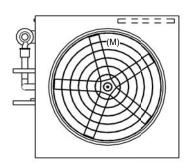
8/21/2025

NOTES:

- 1. (M)- FAN MOTOR LOCATION
- 2. HEAVIEST SECTION IS COIL SECTION
- 3. MPT DENOTES MALE PIPE THREAD FPT DENOTES FEMALE PIPE THREAD BFW DENOTES BEVELED FOR WELDING **GVD DENOTES GROOVED** FLG DENOTES FLANGE
- 4. +UNIT WEIGHT DOES NOT INCLUDE ACCESSORIES (SEE ACCESSORY DRAWINGS)
- 5. 3/4" [19MM] DIA. MOUNTING HOLES. REFER TO RECOMMENDED STEEL SUPPORT DRAWING
- 6. MAKE-UP WATER PRESSURE 20 psi MIN [137 kPa], 50 psi MAX [344 kPa]
- 7. DIMENSIONS LISTED AS FOLLOWS: **ENGLISH FT-IN** [METRIC] [mm]
- 8. * APPROXIMATE DIMENSIONS DO NOT USE FOR PRE-FABRICATION OF CONNECTING PIPING

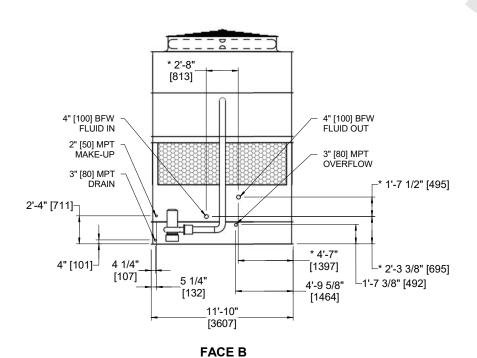
FACE C

FACE B PLAN VIEW

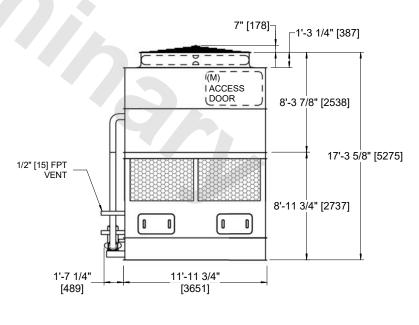


FACE D

FACE A



NTS



FACE A

SHIPPING 14870 lbs+ [6745] kg+ WEIGHT

OPERATING WEIGHT

22620 lbs+ [10265] kg+

HEAVIEST SECTION WEIGHT

9650 lbs+ [4380] kg+

NO. OF SHIPPING SECTIONS

DRAWN BY:

AWT