CLOSED CIRCUIT COOLER MODEL# ESW4 9-34H6-LP NTS

EVAPCO, INC. Evapeo

WX409063608P-DRA-ST SERIAL# 7/28/2025

DRAWN BY:

AWT

NOTES:

- 1. (M)- FAN MOTOR LOCATION
- 2. HÉAVIEST SECTION IS COIL SECTION
- 3. MPT DENOTES MALE PIPE THREAD FPT DENOTES FEMALE PIPE THREAD BFW DENOTES BEVELED FOR WELDING **GVD DENOTES GROOVED** FLG DENOTES FLANGE
- 4. +UNIT WEIGHT DOES NOT INCLUDE ACCESSORIES (SEE ACCESSORY DRAWINGS)
- 5. 3/4" [19MM] DIA. MOUNTING HOLES. REFER TO RECOMMENDED STEEL SUPPORT DRAWING
- 6. MAKE-UP WATER PRESSURE 20 psi MIN [137 kPa], 50 psi MAX [344 kPa]
- 7. DIMENSIONS LISTED AS FOLLOWS: **ENGLISH FT-IN** [METRIC] [mm]
- 8. * APPROXIMATE DIMENSIONS DO NOT USE FOR PRE-FABRICATION OF CONNECTING PIPING

4" [100] BFW

2" [50] MPT MAKE-UP

2" [50] MPT

3 3/8" [86]-

4 1/4"

[107]

5 1/4"

[132]

2'-3" [686]-

DRAIN

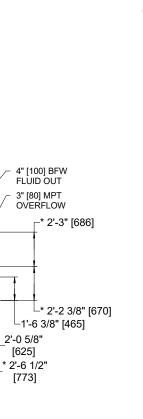
FLÚID IN

(M)

* 11" [279]

5'-11 7/8"

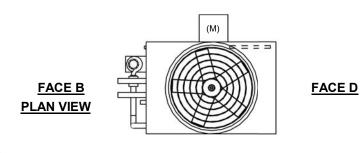
[1826] **FACE B**



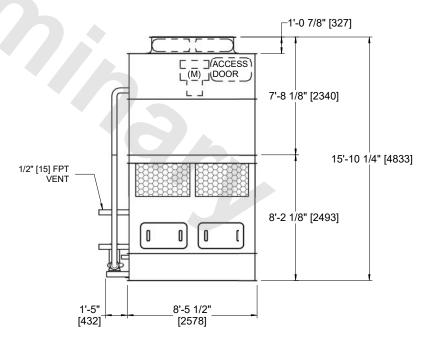
[625]

[773]

FACE C



FACE A



FACE A

NO. OF SHIPPING SECTIONS OPERATING SHIPPING 7690 lbs+ [3490] kg+ 10770 lbs+ [4890] kg+ HEAVIEST SECTION 5460 lbs+ [2475] kg+ WEIGHT WEIGHT WEIGHT