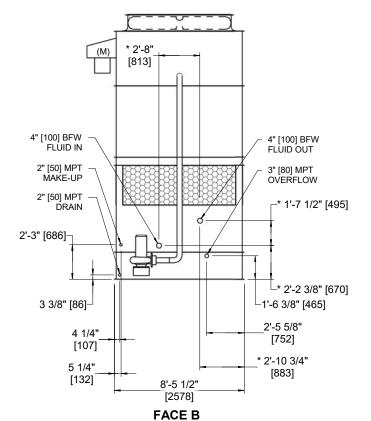
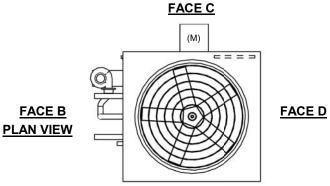
CLOSED CIRCUIT COOLER MODEL# ESW4 9-43K9-LP NTS NOTES: 1. (M)- FAN MOTOR LOCATION 2. HÉAVIEST SECTION IS COIL SECTION 3. MPT DENOTES MALE PIPE THREAD FPT DENOTES FEMALE PIPE THREAD

EVAPCO, INC. Evapeo

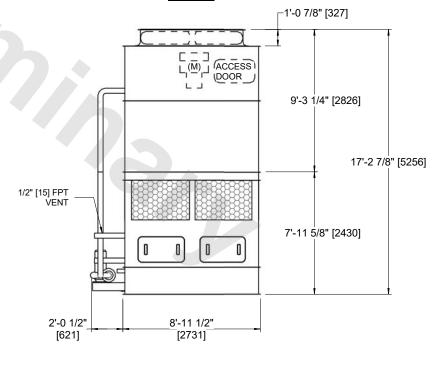
WX409094806P-DRA-ST SERIAL# DATE: 9/1/2025

- BFW DENOTES BEVELED FOR WELDING **GVD DENOTES GROOVED** FLG DENOTES FLANGE
- 4. +UNIT WEIGHT DOES NOT INCLUDE ACCESSORIES (SEE ACCESSORY DRAWINGS)
- 5. 3/4" [19MM] DIA. MOUNTING HOLES. REFER TO RECOMMENDED STEEL SUPPORT DRAWING
- 6. MAKE-UP WATER PRESSURE 20 psi MIN [137 kPa], 50 psi MAX [344 kPa]
- 7. DIMENSIONS LISTED AS FOLLOWS: **ENGLISH FT-IN** [METRIC] [mm]
- 8. \* APPROXIMATE DIMENSIONS DO NOT USE FOR PRE-FABRICATION OF CONNECTING PIPING





**FACE A** 



**FACE A** 

NO. OF SHIPPING SECTIONS DRAWN BY: SHIPPING OPERATING 7000 lbs+ [3175] kg+ 10490 lbs+ [4760] kg+ 14650 lbs+ [6650] kg+ HEAVIEST SECTION **AWT** WEIGHT WEIGHT WEIGHT