CLOSED CIRCUIT COOLER

MODEL # ESW4 9-45H6-LP SCALE NTS

## EVAPCO, INC. EVAPCO

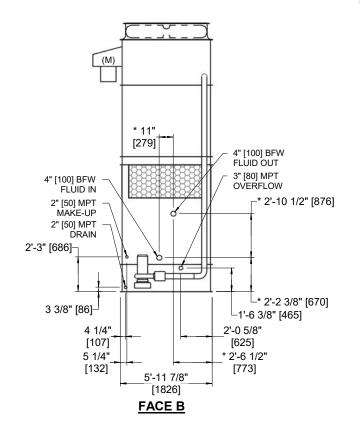
DWG. # WX409064810P-DRA-ST SERIAL #

ILLV .

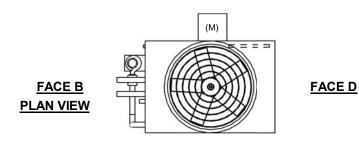
BATE: 8/26/2025

## NOTES:

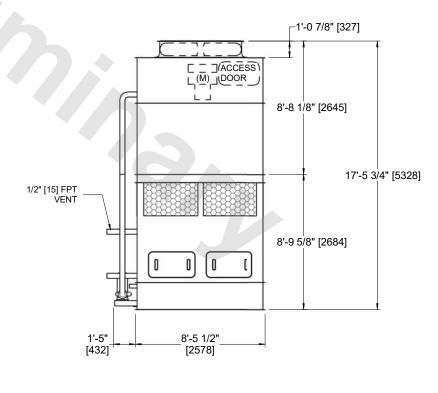
- 1. (M)- FAN MOTOR LOCATION
- 2. HÉAVIEST SECTION IS COIL SECTION
- 3. MPT DENOTES MALE PIPE THREAD
  FPT DENOTES FEMALE PIPE THREAD
  BFW DENOTES BEVELED FOR WELDING
  GVD DENOTES GROOVED
  FLG DENOTES FLANGE
- 4. +UNIT WEIGHT DOES NOT INCLUDE ACCESSORIES (SEE ACCESSORY DRAWINGS)
- 5. 3/4" [19MM] DIA. MOUNTING HOLES. REFER TO RECOMMENDED STEEL SUPPORT DRAWING
- 6. MAKE-UP WATER PRESSURE 20 psi MIN [137 kPa], 50 psi MAX [344 kPa]
- 7. DIMENSIONS LISTED AS FOLLOWS: ENGLISH FT-IN [METRIC] [mm]
- 8. \* APPROXIMATE DIMENSIONS DO NOT USE FOR PRE-FABRICATION OF CONNECTING PIPING



## FACE C



## FACE A



FACE A

SHIPPING WEIGHT 8640 lbs+ [3920] kg+ OPERATING WEIGHT 11920 lbs+ [5410] kg+ HEAVIEST SECTION 6180 lbs+ [2805] kg+ NO. OF SHIPPING SECTIONS 2 DRAWN BY: AWT