CLOSED CIRCUIT COOLER

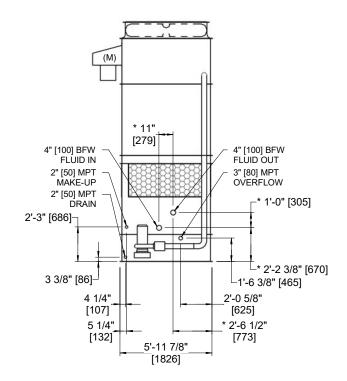
MODEL # ESW4 9-42I6-LP SCALE NTS

## EVAPCO, INC. EVAPCO

DWG. # WX409064804P-DRA-ST REV SERIAL # DATE: 9/9/2025

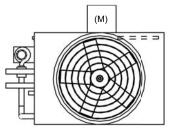
## NOTES:

- 1. (M)- FAN MOTOR LOCATION
- 2. HÉAVIEST SECTION IS COIL SECTION
- 3. MPT DENOTES MALE PIPE THREAD
  FPT DENOTES FEMALE PIPE THREAD
  BFW DENOTES BEVELED FOR WELDING
  GVD DENOTES GROOVED
  FLG DENOTES FLANGE
- 4. +UNIT WEIGHT DOES NOT INCLUDE ACCESSORIES (SEE ACCESSORY DRAWINGS)
- 5. 3/4" [19MM] DIA. MOUNTING HOLES. REFER TO RECOMMENDED STEEL SUPPORT DRAWING
- MAKE-UP WATER PRESSUREpsi MIN [137 kPa], 50 psi MAX [344 kPa]
- 7. DIMENSIONS LISTED AS FOLLOWS: ENGLISH FT-IN [METRIC] [mm]
- 8. \* APPROXIMATE DIMENSIONS DO NOT USE FOR PRE-FABRICATION OF CONNECTING PIPING



## FACE C



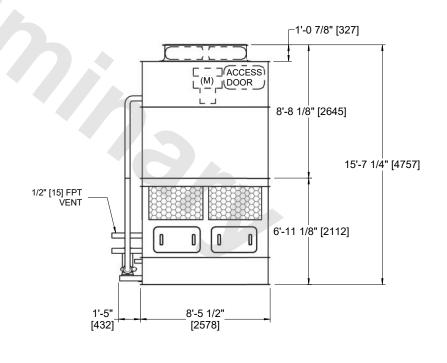


**FACE D** 

DRAWN BY:

**AWT** 

## **FACE A**



**FACE A** 

**FACE B** 

SHIPPING WEIGHT 6580 lbs+ [2985] kg+ OPERATING WEIGHT 9250 lbs+ [4200] kg+ HEAVIEST SECTION 4090 lbs+ [1855] kg+ NO. OF SHIPPING SECTIONS 2