| UNIT | COOLING TO | WER |
|---------|------------|-----------|
| MODEL # | AT 29-2H18 | SCALE NTS |



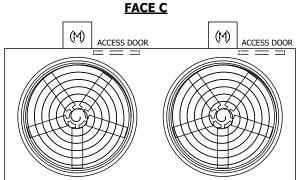
DWG. # T3091824-DRE-ST REV. SERIAL # DATE 9/17/2025

NOTES:

- 1. (M)- FAN MOTOR LOCATION
- 2. HÉAVIEST SECTION IS UPPER SECTION
- 3. MPT DENOTES MALE PIPE THREAD FPT DENOTES FEMALE PIPE THREAD BFW DENOTES BEVELED FOR WELDING GVD DENOTES GROOVED FLG DENOTES FLANGE
- 4. +UNIT WEIGHT DOES NOT INCLUDE ACCESSORIES (SEE ACCESSORY DRAWINGS)
- 5. MAKE-UP WATER PRESSURE 20 psi MIN [137 kPa], 50 psi MAX [344 kPa]
- 6. 3/4" [19MM] DIA. MOUNTING HOLES. REFER TO RECOMENDED STEEL SUPPORT DRAWING.
- 7. DIMENSIONS LISTED AS FOLLOWS: ENGLISH FT-IN [METRIC] [mm]

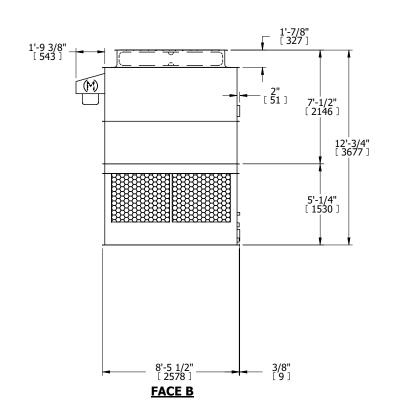


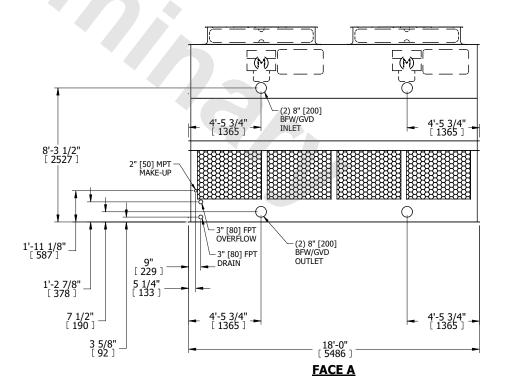




FACE D

FACE A





SHIPPING WEIGHT 8190 lbs+ [3715] kg+ OPERATING WEIGHT

14080 lbs+ [6390] kg+

HEAVIEST SECTION WEIGHT

5370 lbs+ [2440] kg+

NO. OF SHIPPING SECTIONS

DRAWN BY: JLG