UNIT	COOLING TOWER	
MODEL #	AT 26-3H17	SCALE NTS

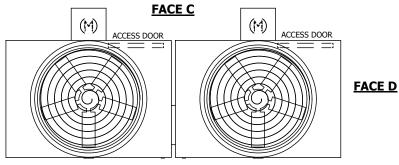
EVAPCO, INC. Evapeo

DWG. #	T3061736-DRD-ST	REV.
SERIAL #		DATE 8/21/2025

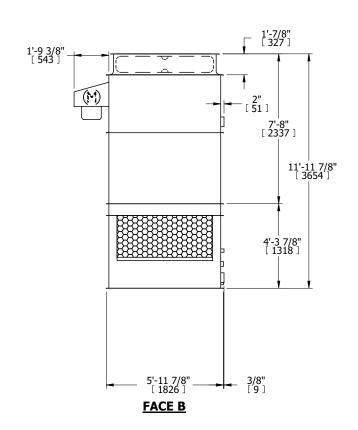
NOTES:

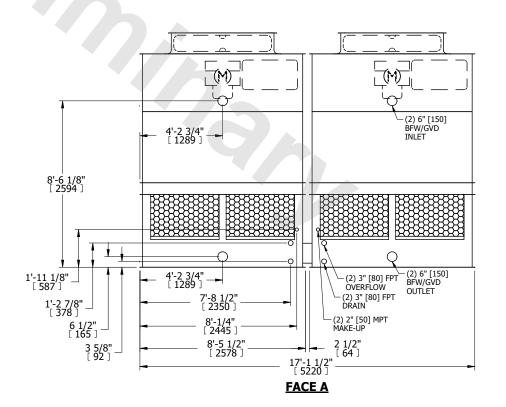
- 1. (M)- FAN MOTOR LOCATION
- 2. HÉAVIEST SECTION IS UPPER SECTION
- 3. MPT DENOTES MALE PIPE THREAD FPT DENOTES FEMALE PIPE THREAD BFW DENOTES BEVELED FOR WELDING **GVD DENOTES GROOVED** FLG DENOTES FLANGE
- 4. +UNIT WEIGHT DOES NOT INCLUDE ACCESSORIES (SEE ACCESSORY DRAWINGS)
- 5. MAKE-UP WATER PRESSURE 20 psi MIN [137 kPa], 50 psi MAX [344 kPa]
- 6. 3/4" [19MM] DIA. MOUNTING HOLES. REFER TO RECOMMENDED STEEL SUPPORT **DRAWING**
- 7. DIMENSIONS LISTED AS FOLLOWS: **ENGLISH FT-IN** [METRIC] [mm]

FACE B PLAN VIEW



FACE A





SHIPPING 6800 lbs+ [3085] kg+ WEIGHT

OPERATING WEIGHT

10880 lbs+ [4940] kg+

HEAVIEST SECTION WEIGHT

2250 lbs+ [1025] kg+

NO. OF SHIPPING SECTIONS

DRAWN BY: JLG