UNIT	COOLING TOWER	
MODEL #	AT 19-3L12	SCALE NTS

EVAPCO, INC. Evapeo

DWG. # REV. T3091236-DRD-ST DATE 9/12/2025 SERIAL #

NOTES:

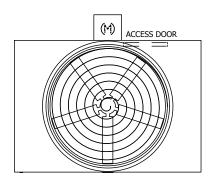
- 1. (M)- FAN MOTOR LOCATION
- 2. HÉAVIEST SECTION IS UPPER SECTION
- 3. MPT DENOTES MALE PIPE THREAD FPT DENOTES FEMALE PIPE THREAD BFW DENOTES BEVELED FOR WELDING **GVD DENOTES GROOVED** FLG DENOTES FLANGE
- 4. +UNIT WEIGHT DOES NOT INCLUDE ACCESSORIES (SEE ACCESSORY DRAWINGS)
- 5. 3/4" [19MM] DIA. MOUNTING HOLES. REFER TO RECOMENDED STEEL SUPPORT DRAWING.
- 6. DIMENSIONS LISTED AS FOLLOWS:

ENGLISH FT-IN [METRIC] [mm]



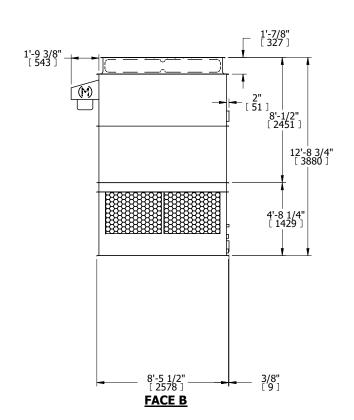
FACE C

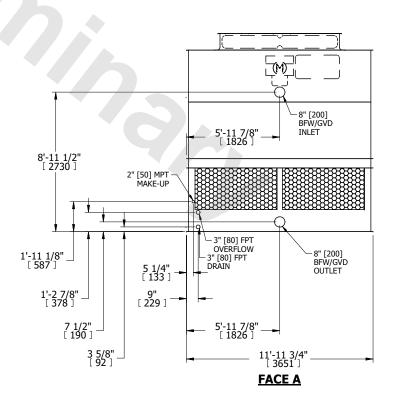
FACE B PLAN VIEW



FACE D

FACE A





DRAWN BY: JLG NO. OF SHIPPING SECTIONS **SHIPPING** OPERATING HEAVIEST SECTION 5720 lbs+ [2595] kg+ 9580 lbs+ [4350] kg+ 3960 lbs+ [1800] kg+ WEIGHT WEIGHT WEIGHT