UNIT	COOLING TO	WER
MODEL #	AT 29-2L28	SCALE NTS

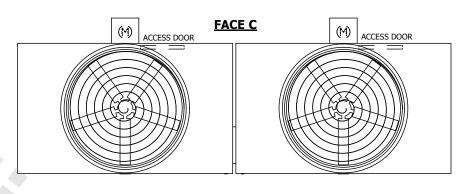
EVAPCO, INC. EVAPCO

DWG. # T3092824-DRD-ST REV. SERIAL # DATE 9/17/2025

## NOTES:

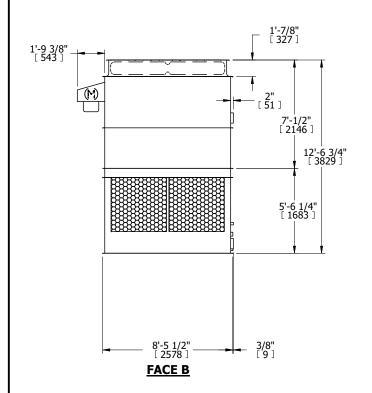
- 1. (M)- FAN MOTOR LOCATION
- 2. HÉAVIEST SECTION IS UPPER SECTION
- 3. MPT DENOTES MALE PIPE THREAD FPT DENOTES FEMALE PIPE THREAD BFW DENOTES BEVELED FOR WELDING GVD DENOTES GROOVED FLG DENOTES FLANGE
- 4. +UNIT WEIGHT DOES NOT INCLUDE ACCESSORIES (SEE ACCESSORY DRAWINGS)
- 5. MAKE-UP WATER PRESSURE 20 psi MIN [137 kPa], 50 psi MAX [344 kPa]
- 6. 3/4" [19MM] DIA. MÖUNTING HOLES. REFER TO RECOMENDED STEEL SUPPORT DRAWING.
- 7. DIMENSIONS LISTED AS FOLLOWS: ENGLISH FT-IN [METRIC] [mm]

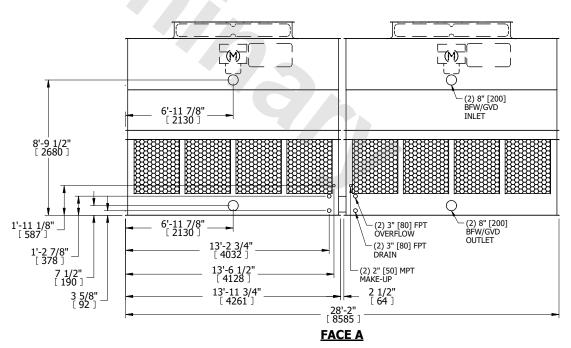




FACE D

## **FACE A**





SHIPPING WEIGHT 11980 lbs+ [5435] kg+ OPERATING WEIGHT 21000 lbs+ [9530] kg+ HEAVIEST SECTION WEIGHT 3850 lbs+ [1750] kg+ NO. OF SHIPPING SECTIONS 4 DRAWN BY: JLG