UNIT COOLING TOWER		VER
MODEL #	AT 210-3L24	SCALE NTS

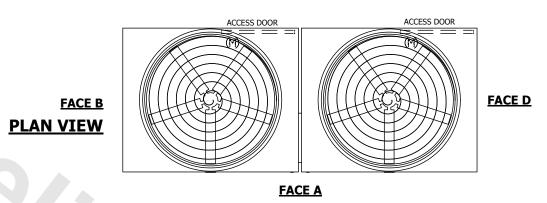
EVAPCO, INC. Evapeo

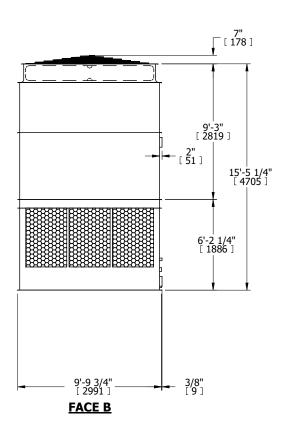
DWG. # T3TM2436-DRD-ST REV. SERIAL # DATE 8/30/2025

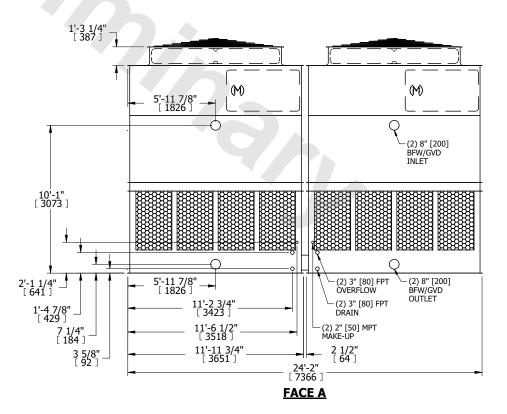
NOTES:

- 1. (M)- FAN MOTOR LOCATION
- 2. HEAVIEST SECTION IS UPPER SECTION
- 3. MPT DENOTES MALE PIPE THREAD FPT DENOTES FEMALE PIPE THREAD BFW DENOTES BEVELED FOR WELDING GVD DENOTES GROOVED FLG DENOTES FLANGE
- 4. +UNIT WEIGHT DOES NOT INCLUDE ACCESSORIES (SEE ACCESSORY DRAWINGS)
- 5. MAKE-UP WATER PRESSURE 20 psi MIN [137 kPa], 50 psi MAX [344 kPa]
- 6. 3/4" [19MM] DIA. MOUNTING HOLES. REFER TO RECOMMENDED STEEL SUPPORT DRAWING
- 7. DIMENSIONS LISTED AS FOLLOWS: ENGLISH FT-IN [METRIC] [mm]

FACE C







SHIPPING WEIGHT 14580 lbs+ [6615] kg+ OPERATING WEIGHT 24500 lbs+ [11115] kg+ HEAVIEST SECTION WEIGHT 4850 lbs+ [2200] kg+ NO. OF SHIPPING SECTIONS 4 DRAWN BY: KDS