UNIT	COOLING TOWER	
MODEL #	AT 14-2F9	SCALE NTS

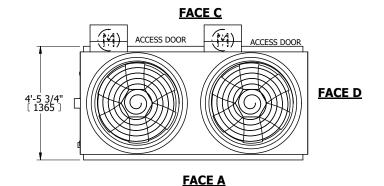
EVAPCO, INC. evapeo

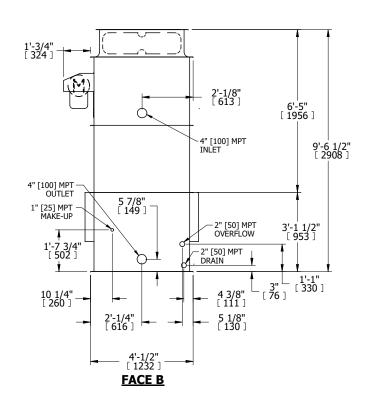
DWG. # T3040924-DRJ-ST REV. SERIAL # DATE 8/25/2025

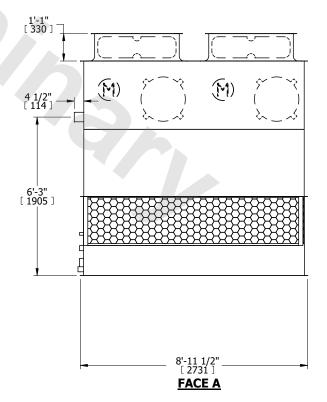
NOTES:

- 1. (M)- FAN MOTOR LOCATION
- 2. HÉAVIEST SECTION IS UPPER SECTION
- 3. MPT DENOTES MALE PIPE THREAD FPT DENOTES FEMALE PIPE THREAD BFW DENOTES BEVELED FOR WELDING GVD DENOTES GROOVED FLG DENOTES FLANGE
- 4. +UNIT WEIGHT DOES NOT INCLUDE ACCESSORIES (SEE ACCESSORY DRAWINGS)
- 5. MAKE-UP WATER PRESSURE 20 psi MIN [137 kPa], 50 psi MAX [344 kPa]
- 3/4" [19MM] DIA. MOUNTING HOLES. REFER TO RECOMENDED STEEL SUPPORT DRAWING.
- 7. DIMENSIONS LISTED AS FOLLOWS: ENGLISH FT-IN [METRIC] [mm]









SHIPPING WEIGHT 2100 lbs+ [955] kg+ OPERATING WEIGHT 3650 lbs+ [1660] kg+ HEAVIEST SECTION WEIGHT 1480 lbs+ [675] kg+ NO. OF SHIPPING SECTIONS 2 DRAWN BY: KWC