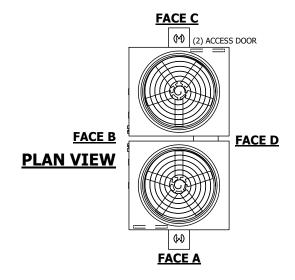
UNIT	COOLING TOWER	
MODEL #	AT 215-3I9	SCALE NTS

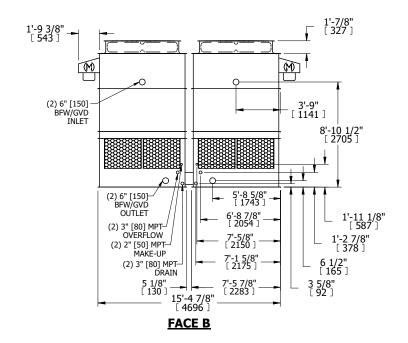
EVAPCO, INC. Evapeo

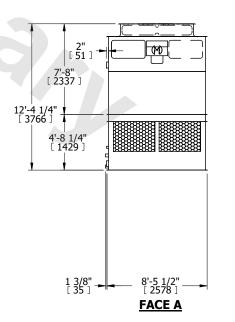
DWG. # T3158536-DRF-ST REV. SERIAL # DATE 7/13/2025

NOTES:

- 1. (M)- FAN MOTOR LOCATION
- 2. HÉAVIEST SECTION IS UPPER SECTION
- 3. MPT DENOTES MALE PIPE THREAD
 FPT DENOTES FEMALE PIPE THREAD
 BFW DENOTES BEVELED FOR WELDING
 GVD DENOTES GROOVED
 FLG DENOTES FLANGE
- 4. +UNIT WEIGHT DOES NOT INCLUDE ACCESSORIES (SEE ACCESSORY DRAWINGS)
- 5. MAKE-UP WATER PRESSURE 20 psi MIN [137 kPa], 50 psi MAX [344 kPa]
- 6. 3/4" [19MM] DIA. MOUNTING HOLES. REFER TO RECOMMENDED STEEL SUPPORT DRAWING
- 7. DIMENSIONS LISTED AS FOLLOWS: ENGLISH FT-IN [METRIC] [mm]







SHIPPING WEIGHT 7840 lbs+ [3560] kg+ OPERATING WEIGHT 12680 lbs+ [5755] kg+ HEAVIEST SECTION WEIGHT 2580 lbs+ [1175] kg+ NO. OF SHIPPING SECTIONS 4 DRAWN BY: JLG