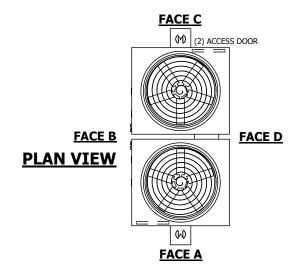
UNIT COOLING TOWER		WER
MODEL #	AT 215-4I9	SCALE NTS

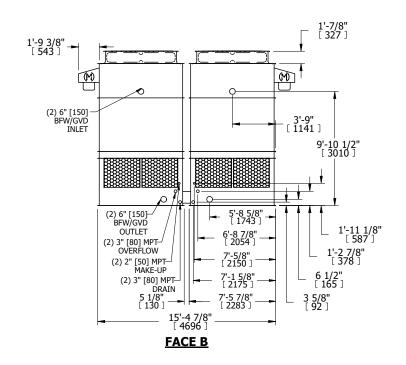
EVAPCO, INC. Evapeo

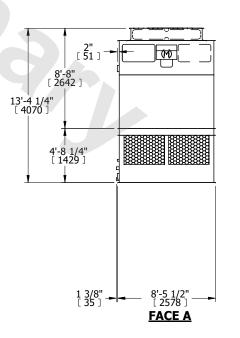
DWG. # REV. T3158548-DRF-ST DATE 7/14/2025 SERIAL #

## NOTES:

- 1. (M)- FAN MOTOR LOCATION
- 2. HÉAVIEST SECTION IS UPPER SECTION
- 3. MPT DENOTES MALE PIPE THREAD FPT DENOTES FEMALE PIPE THREAD BFW DENOTES BEVELED FOR WELDING **GVD DENOTES GROOVED** FLG DENOTES FLANGE
- 4. +UNIT WEIGHT DOES NOT INCLUDE ACCESSORIES (SEE ACCESSORY DRAWINGS)
- 5. MAKE-UP WATER PRESSURE 20 psi MIN [137 kPa], 50 psi MAX [344 kPa]
- 6. 3/4" [19MM] DIA. MOUNTING HOLES. REFER TO RECOMMENDED STEEL SUPPORT
- 7. DIMENSIONS LISTED AS FOLLOWS: **ENGLISH FT-IN** [METRIC] [mm]







**SHIPPING** 8380 lbs+ [3805] kg+ WEIGHT

OPERATING WEIGHT

13220 lbs+ [6000] kg+

HEAVIEST SECTION WEIGHT

2850 lbs+ [1295] kg+

NO. OF SHIPPING SECTIONS

DRAWN BY: JLG