UNIT	COOLING TO	WER
MODEL #	AT 310-4K36	SCALE NTS

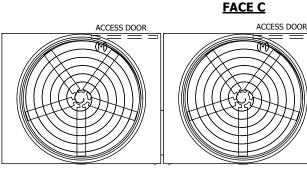
EVAPCO, INC. EVAPCO

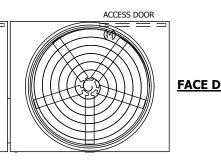
NOTES:

- 1. (M)- FAN MOTOR LOCATION
- 2. HEAVIEST SECTION IS UPPER SECTION
- 3. MPT DENOTES MALE PIPE THREAD FPT DENOTES FEMALE PIPE THREAD BFW DENOTES BEVELED FOR WELDING GVD DENOTES GROOVED FLG DENOTES FLANGE
- 4. +UNIT WEIGHT DOES NOT INCLUDE ACCESSORIES (SEE ACCESSORY DRAWINGS)
- 5. MAKE-UP WATER PRESSURE 20 psi MIN [137 kPa], 50 psi MAX [344 kPa]
- 6. 3/4" [19MM] DIA. MOUNTING HOLES. REFER TO RECOMENDED STEEL SUPPORT DRAWING.
- 7. DIMENSIONS LISTED AS FOLLOWS:

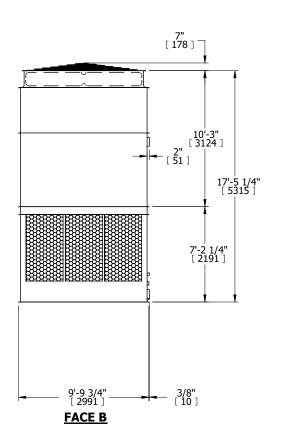
ENGLISH FT-IN [METRIC] [mm]

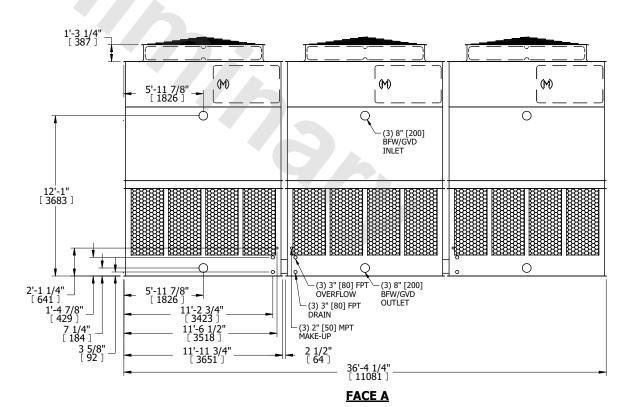






FACE A





SHIPPING WEIGHT 23790 lbs+ [10795] kg+ OPERATING WEIGHT 38840 lbs+ [17620] kg+ HEAVIEST SECTION WEIGHT 5220 lbs+ [2370] kg+ NO. OF SHIPPING SECTIONS 6 DRAWN BY: JLG