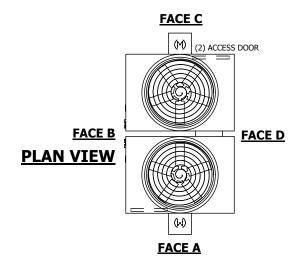
UNIT	COOLING TO	WER
MODEL #	AT 212-4I9	SCALE NTS

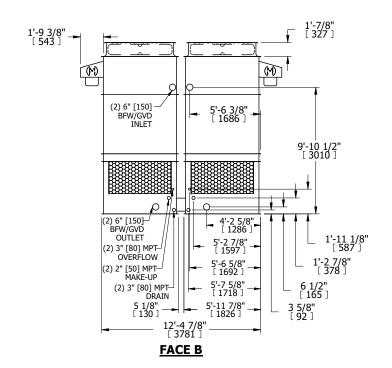
EVAPCO, INC. Evapco

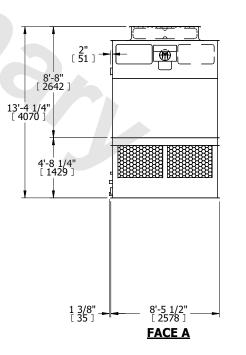
DWG. #	T3128548-DRF-ST	REV.
ERIAL #		DATE 8/24/2025

NOTES

- 1. (M)- FAN MOTOR LOCATION
- 2. HEAVIEST SECTION IS UPPER SECTION
- 3. MPT DENOTES MALE PIPE THREAD
 FPT DENOTES FEMALE PIPE THREAD
 BFW DENOTES BEVELED FOR WELDING
 GVD DENOTES GROOVED
 FLG DENOTES FLANGE
- 4. +UNIT WEIGHT DOES NOT INCLUDE ACCESSORIES (SEE ACCESSORY DRAWINGS)
- 5. MAKE-UP WATÈR PRESSURE 20 psi MIN [137 kPa], 50 psi MAX [344 kPa]
- 3/4" [19MM] DIA. MOUNTING HOLES. REFER TO RECOMMENDED STEEL SUPPORT DRAWING
- 7. DIMENSIONS LISTED AS FOLLOWS: ENGLISH FT-IN [METRIC] [mm]







SHIPPING WEIGHT 7380 lbs+ [3350] kg+ OPERATING WEIGHT 11460 lbs+ [5200] kg+ HEAVIEST SECTION WEIGHT 2500 lbs+ [1135] kg+ NO. OF SHIPPING SECTIONS 4 DRAWN BY: KDS