UNIT	COOLING TOWER		
MODEL #	AT 112-2J14	SCALE NTS	

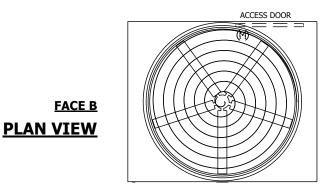
EVAPCO, INC. Evapeo

DWG. #	T3121424-DRE-ST	REV.
SERIAL #		DATE 8/7/2025

NOTES:

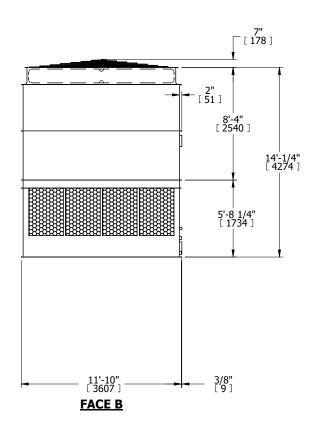
- 1. (M)- FAN MOTOR LOCATION
- 2. HÉAVIEST SECTION IS UPPER SECTION
- 3. MPT DENOTES MALE PIPE THREAD
 FPT DENOTES FEMALE PIPE THREAD
 BFW DENOTES BEVELED FOR WELDING
 GVD DENOTES GROOVED
 FLG DENOTES FLANGE
- 4. +UNIT WEIGHT DOES NOT INCLUDE ACCESSORIES (SEE ACCESSORY DRAWINGS)
- 5. MAKE-UP WATER PRESSURE 20 psi MIN [137 kPa], 50 psi MAX [344 kPa]
- 6. 3/4" [19MM] DIA. MOUNTING HOLES. REFER TO RECOMMENDED STEEL SUPPORT DRAWING
- 7. DIMENSIONS LISTED AS FOLLOWS: ENGLISH FT-IN [METRIC] [mm]

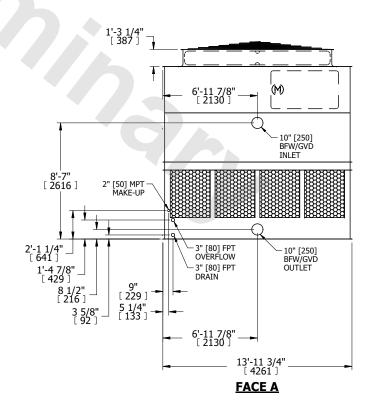




FACE D

FACE A





 SHIPPING WEIGHT
 8300 lbs+ [3765] kg+
 OPERATING WEIGHT
 15630 lbs+ [7090] kg+
 HEAVIEST SECTION WEIGHT
 5430 lbs+ [2465] kg+
 NO. OF SHIPPING SECTIONS
 2
 DRAWN BY: KDS