UNIT	NIT COOLING TOWER	
MODEL #	AT 210-4J24	SCALE NTS

EVAPCO, INC. Evapeo

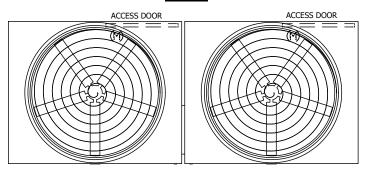
DWG. # T3TM2448-DRD-ST REV. SERIAL # DATE 8/29/2025

NOTES:

- 1. (M)- FAN MOTOR LOCATION
- 2. HÉAVIEST SECTION IS UPPER SECTION
- 3. MPT DENOTES MALE PIPE THREAD FPT DENOTES FEMALE PIPE THREAD BFW DENOTES BEVELED FOR WELDING GVD DENOTES GROOVED
- FLG DENOTES FLANGE
 4. +UNIT WEIGHT DOES NOT INCLUDE
 ACCESSORIES (SEE ACCESSORY DRAWINGS)
- 5. MAKE-UP WATER PRESSURE 20 psi MIN [137 kPa], 50 psi MAX [344 kPa]
- 6. 3/4" [19MM] DIA. MOUNTING HOLES. REFER TO RECOMENDED STEEL SUPPORT DRAWING.
- 7. DIMENSIONS LISTED AS FOLLOWS: ENGLISH FT-IN [METRIC] [mm]

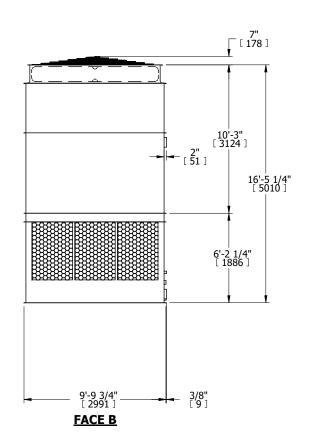
FACE C

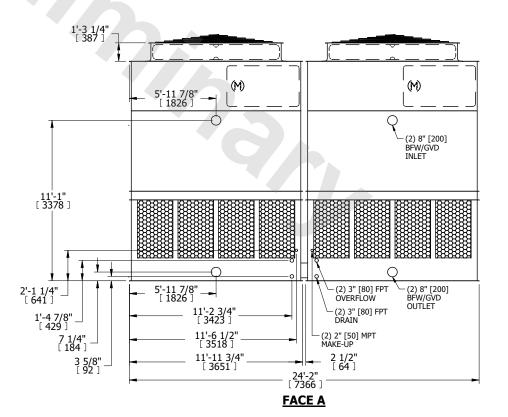
FACE B



FACE D

FACE A





SHIPPING WEIGHT 15220 lbs+ [6905] kg+ OPERATING WEIGHT

25140 lbs+ [11405] kg+

HEAVIEST SECTION WEIGHT

5170 lbs+ [2350] kg+

NO. OF SHIPPING SECTIONS

DRAWN BY: JLG