| UNIT    | COOLING TOWER |           |
|---------|---------------|-----------|
| MODEL # | AT 212-4J28   | SCALE NTS |

EVAPCO, INC. Evapeo

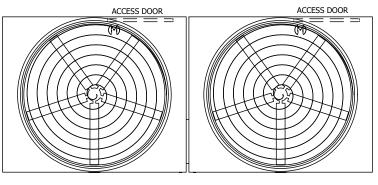
DWG. # T3122848-DRE-ST REV. SERIAL # DATE 8/23/2025

## NOTES:

- 1. (M)- FAN MOTOR LOCATION
- 2. HÉAVIEST SECTION IS UPPER SECTION
- 3. MPT DENOTES MALE PIPE THREAD FPT DENOTES FEMALE PIPE THREAD BFW DENOTES BEVELED FOR WELDING GVD DENOTES GROOVED FLG DENOTES FLANGE
- 4. +UNIT WEIGHT DOES NOT INCLUDE ACCESSORIES (SEE ACCESSORY DRAWINGS)
- 5. MAKE-UP WATER PRESSURE 20 psi MIN [137 kPa], 50 psi MAX [344 kPa]
- 6. 3/4" [19MM] DIA. MOUNTING HOLES. REFER TO RECOMMENDED STEEL SUPPORT DRAWING
- 7. DIMENSIONS LISTED AS FOLLOWS: ENGLISH FT-IN [METRIC] [mm]

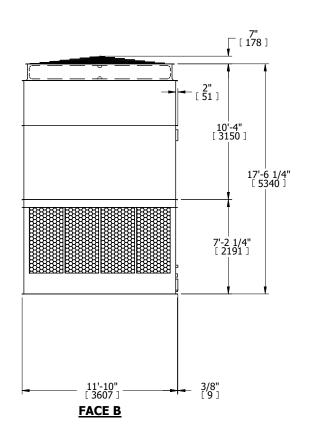
## FACE C

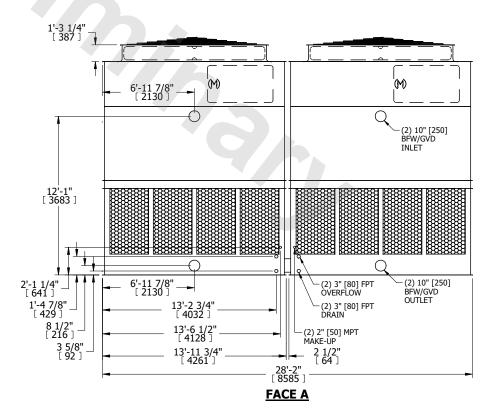




**FACE D** 

**FACE A** 





SHIPPING WEIGHT 19320 lbs+ [8765] kg+ OPERATING WEIGHT 33980 lbs+ [15415] kg+ HEAVIEST SECTION WEIGHT 6610 lbs+ [3000] kg+ NO. OF SHIPPING SECTIONS 4 DRAWN BY: KDS