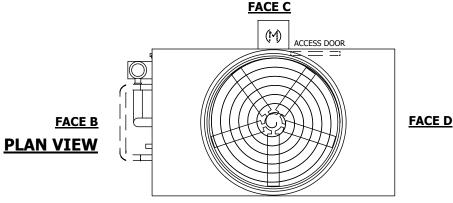
JNIT	CLOSED CIRCUIT COOLER	
10DEL #	eco-ATWB 9-6K14-Z	SCALE NTS

EVAPCO, INC. Evapco

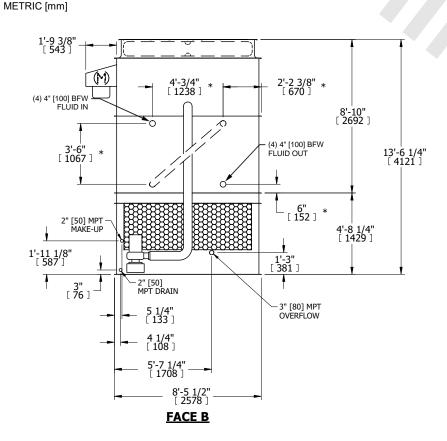
DWG. # REV. EG091412-DRC-SF DATE 8/5/2025 SERIAL #

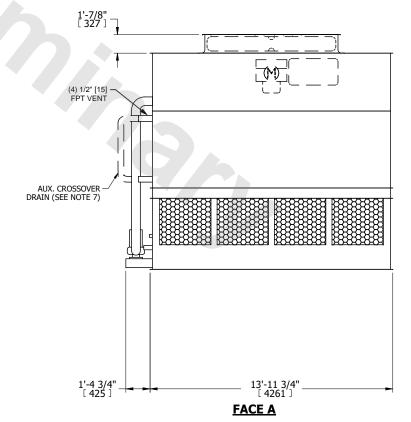
## NOTES:

- 1. (M)- FAN MOTOR LOCATION
- 2. HEAVIEST SECTION IS UPPER SECTION
- 3. MPT DENOTES MALE PIPE THREAD FPT DENOTES FEMALE PIPE THREAD BFW DENOTES BEVELED FOR WELDING **GVD DENOTES GROOVED** FLG DENOTES FLANGE PE DENOTES PLAIN END
- 4. +UNIT WEIGHT DOES NOT INCLUDE ACCESSORIES (SEE ACCESSORY DRAWINGS)
- 5. MAKE-UP WATER PRESSURE 20 psi MIN [137 kPa], 50 psi MAX [344 kPa]
- 6. \*-APPROXIMATE DIMENSIONS DO NOT USE FOR PRE-FABRICATION OF CONNECTING
- 7. SERIES FLOW PIPING AND AUX. CROSSOVER DRAIN BY OTHERS
- 8. 3/4" [19MM] DIA. MOUNTING HOLES. REFER TO RECOMMENDED STEEL SUPPORT DRAWING.
- 9. DIMENSIONS LISTED AS FOLLOWS: **ENGLISH FT-IN**



## **FACE A**





**SHIPPING** WEIGHT

21370 lbs+ [9695] kg+

OPERATING WEIGHT

29640 lbs+ [13445] kg+

HEAVIEST SECTION WEIGHT

19290 lbs+ [8750] kg+

NO. OF SHIPPING SECTIONS

DRAWN BY: JLG