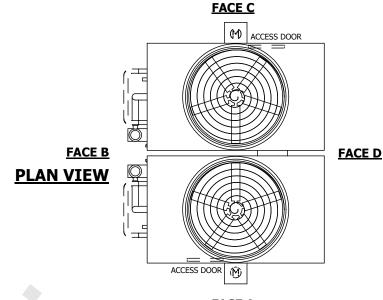
UNIT **CLOSED CIRCUIT COOLER** MODEL # NTS eco-ATWB 17-4M14-Z

EVAPCO, INC. evapco

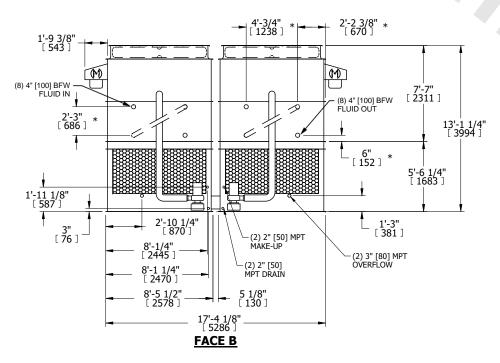
DWG. # REV. EG171408-DRC-SF DATE 9/13/2025 SERIAL #

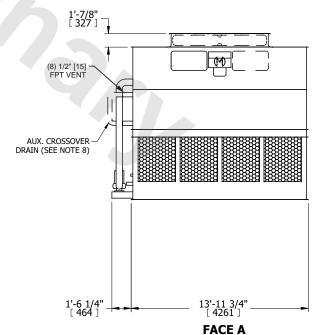
## NOTES:

- 1. (M)- FAN MOTOR LOCATION
- 2. HEAVIEST SECTION IS UPPER SECTION
- 3. MPT DENOTES MALE PIPE THREAD FPT DENOTES FEMALE PIPE THREAD BFW DENOTES BEVELED FOR WELDING **GVD DENOTES GROOVED** FLG DENOTES FLANGE PE DENOTES PLAIN END
- 4. +UNIT WEIGHT DOES NOT INCLUDE ACCESSORIES (SEE ACCESSORY DRAWINGS)
- 5. MAKE-UP WATER PRESSURE 20 psi MIN [137 kPa], 50 psi MAX [344 kPa]
- 6. \*-APPROXIMATE DIMENSIONS DO NOT USE FOR PRE-FABRICATION OF CONNECTING
- 7. SERIES FLOW PIPING AND AUX. CROSSOVER DRAIN BY OTHERS
- 8. 3/4" [18mm] DIA. MOUNTING HOLES. REFER TO RECOMMENDED STEEL SUPPORT DRAWING.
- 10. DIMENSIONS LISTED AS FOLLOWS: **ENGLISH FT-IN** METRIC [mm]



## **FACE A**





**SHIPPING** WEIGHT

32600 lbs+ [14790] kg+

OPERATING WEIGHT

46540 lbs+ [21115] kg+

HEAVIEST SECTION WEIGHT

14220 lbs+ [6455] kg+

NO. OF SHIPPING SECTIONS

DRAWN BY: \*\*Drawn\*\*