UNIT	CONDENSER	
MODEL #	eco-ATC-797A	SCALE NTS

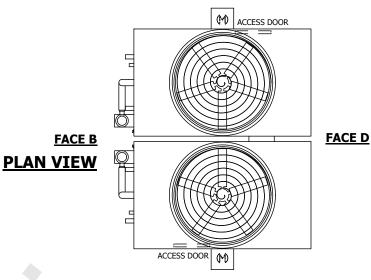
EVAPCO, INC. Evapeo

DWG. # EG171408-DRC-ST REV. SERIAL # DATE 7/9/2025

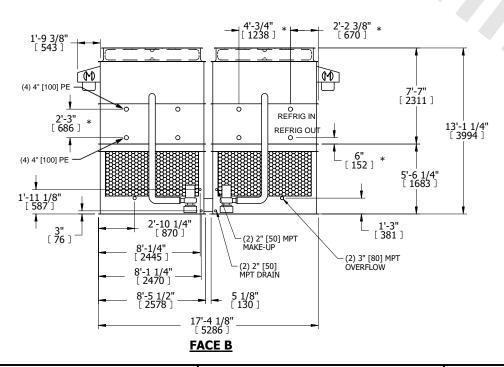
NOTES:

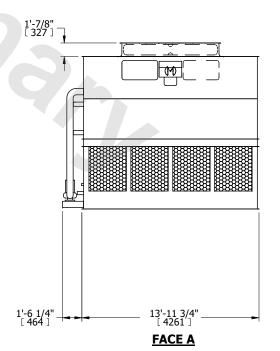
- 1. (M)- FAN MOTOR LOCATION
- 2. HEAVIEST SECTION IS UPPER SECTION
- 3. MPT DENOTES MALE PIPE THREAD
 FPT DENOTES FEMALE PIPE THREAD
 BFW DENOTES BEVELED FOR WELDING
 GVD DENOTES GROOVED
 FLG DENOTES FLANGE
 PE DENOTES PLAIN END
- 4. +UNIT WEIGHT DOES NOT INCLUDE ACCESSORIES (SEE ACCESSORY DRAWINGS)
- 5. MAKE-UP WATER PRESSURE 20 psi MIN [137 kPa], 50 psi MAX [344 kPa]
- 6. *-APPROXIMATE DIMENSIONS DO NOT USE FOR PRE-FABRICATION OF CONNECTING PIPING
- 7. 3/4" [19MM] DIA. MOUNTING HOLES. REFER TO RECOMMENDED STEEL SUPPORT DRAWING.
- 8. DIMENSIONS LISTED AS FOLLOWS: ENGLISH FT-IN METRIC [mm]











SHIPPING WEIGHT

32320 lbs+ [14665] kg+

OPERATING WEIGHT

42000 lbs+ [19055] kg+

HEAVIEST SECTION WEIGHT

14080 lbs+ [6390] kg+

NO. OF SHIPPING SECTIONS

DRAWN BY: