UNIT	COOLING TOWER		
MODEL#	AT 114-3P18	SCALE	NTS

EVAPCO, INC.

	0
eva	pco
	~3
	13

FACE B

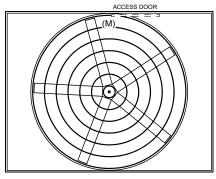
PLAN VIEW

DWG. # T4141836-DRA-ST	REV	-
SERIAL #	DATE:	8/23/2025

NOTES:

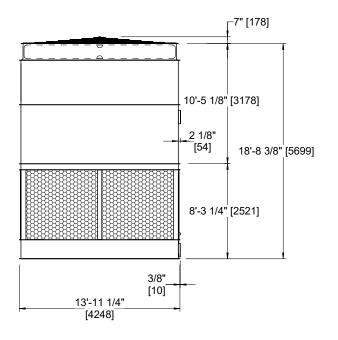
- 1. (M)- FAN MOTOR LOCATION
- 2. HEAVIEST SECTION IS FAN/CASING SECTION
- 3. MPT DENOTES MALE PIPE THREAD
 FPT DENOTES FEMALE PIPE THREAD
 BFW DENOTES BEVELED FOR WELDING
 GVD DENOTES GROOVED
 FLG DENOTES FLANGE
- 4. +UNIT WEIGHT DOES NOT INCLUDE ACCESSORIES (SEE ACCESSORY DRAWINGS)
- 5. 3/4" [19MM] DIA. MOUNTING HOLES. REFER TO RECOMMENDED STEEL SUPPORT DRAWING
- 6. DIMENSIONS LISTED AS FOLLOWS: ENGLISH FT-IN [METRIC] [mm]
- 7. MAKE-UP WATER PRESSURE 20 psi MIN [137 kPa], 50 psi MAX [344 kPa]

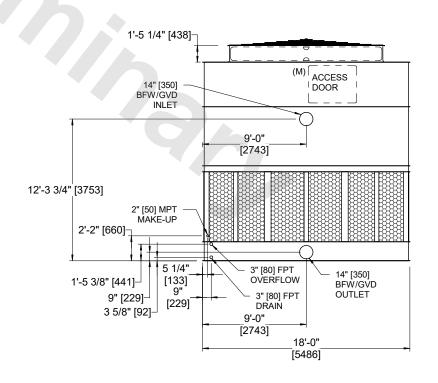




FACE D

FACE A





FACE B

FACE A

SHIPPING WEIGHT 17300 lbs+ [7850] kg+

OPERATING WEIGHT 27010 lbs+ [12255] kg+

HEAVIEST SECTION WEIGHT

12070 lbs+ [5475] kg+

NO. OF SHIPPING SECTIONS

DRAWN BY:

JLG