## CONFIDENTIAL

This document is the property of Evapco, Inc. It should not be copied or disclosed without prior written authorization.

PROJECT

## EVAPCO, INC.

SHIPPING

WEIGHT

680 lbs



CUSTOMER

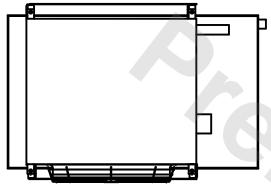
MODEL # EJETME1-11104F0075F4KA

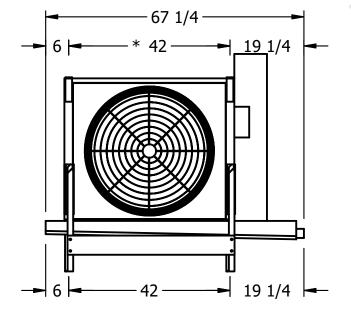
SCALE N.T.S.

DWG. # EJETME1-SE-16

REV 0 DATE 9/11/2025

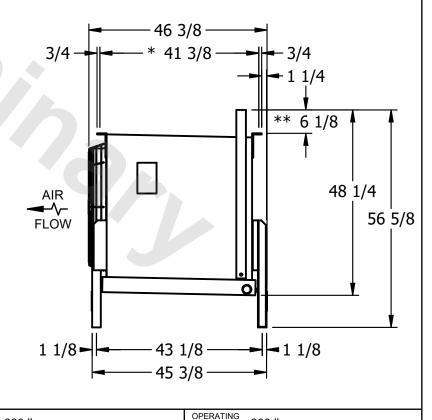
NOTES:
1) \* = HANGER HOLE LOCATION.





ROOM

- 2) RIGHT HAND MODEL SHOWN.
- 3) HANGER HOLES ARE FOR 3/4 INCH THREADED ROD.
- 4) WATER DEFROST ADDS 1 3/4" INCHES TO HEIGHT OF STANDARD UNIT AND CHANGES DRAIN SIZE.
- 5) ALL DIMENSIONS ARE FOR REFERENCE AND SHOULD NOT BE USED FOR PREFABRICATION OF PIPING OR SUPPORTS.
- 6) \*\*= HEIGHT OF SUCTION HEADER AND INSTALLED THERMOWELL FITTING ABOVE CABINET. CUSTOMER IS RESPONSIBLE TO ACCOUNT FOR ADDITIONAL HEIGHT NECESSARY FOR RTD AND ACCESS.



WEIGHT

800 lbs