UNIT	CONDENSER	
MODEL #	ATC-269E	SCALE NTS

EVAPCO, INC. Evapeo

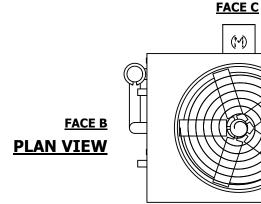


DWG. # REV. WB3091108-DRC-ST DATE 9/6/2025 SERIAL #

ACCESS DOOR

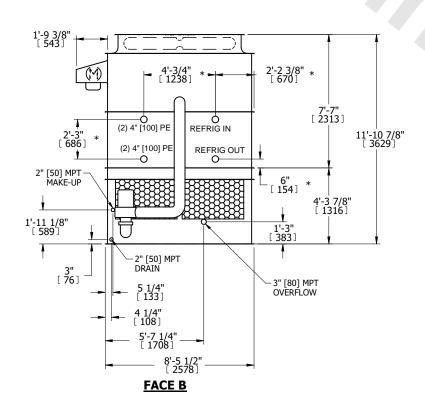
NOTES:

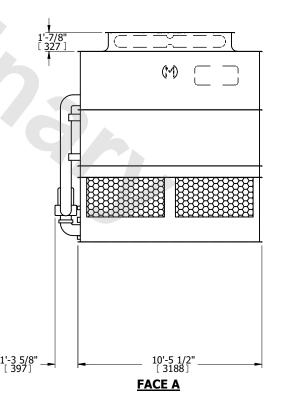
- 1. (M)- FAN MOTOR LOCATION
- 2. HÉAVIEST SECTION IS UPPER SECTION
- 3. MPT DENOTES MALE PIPE THREAD FPT DENOTES FEMALE PIPE THREAD BFW DENOTES BEVELED FOR WELDING **GVD DENOTES GROOVED** FLG DENOTES FLANGE PE DENOTES PLAIN END
- 4. +UNIT WEIGHT DOES NOT INCLUDE ACCESSORIES (SEE ACCESSORY DRAWINGS)
- 5. MAKE-UP WATER PRESSURE 20 psi MIN [137 kPa], 50 psi MAX [344 kPa]
- 6. *-APPROXIMATE DIMENSIONS DO NOT USE FOR PRE-FABRICATION OF CONNECTING
- 7. 3/4" [19mm] DIA. MOUNTING HOLES. REFER TO RECOMMENDED STEEL SUPPORT DRAWING.
- 8. DIMENSIONS LISTED AS FOLLOWS: **ENGLISH FT-IN** METRIC [mm]



FACE D

FACE A





SHIPPING 10600 lbs+ [4810] kg+ WEIGHT

OPERATING WEIGHT

14160 lbs+ [6425] kg+

HEAVIEST SECTION WEIGHT

8960 lbs+ [4065] kg+

NO. OF SHIPPING SECTIONS

DRAWN BY: SLR