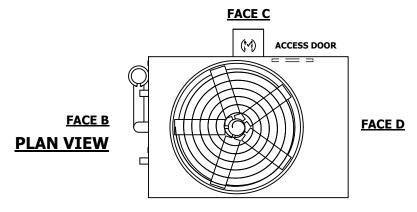
| UNIT | CONDENSER | |
|---------|-----------|-----------|
| MODEL # | ATC-358E | SCALE NTS |

EVAPCO, INC. Evapco

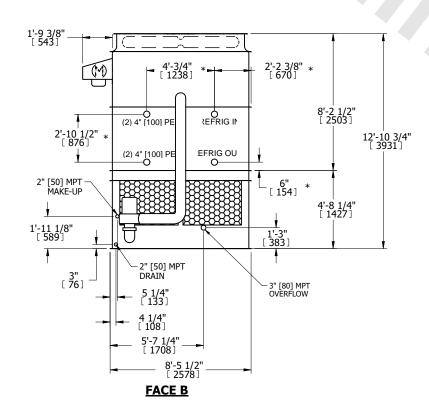


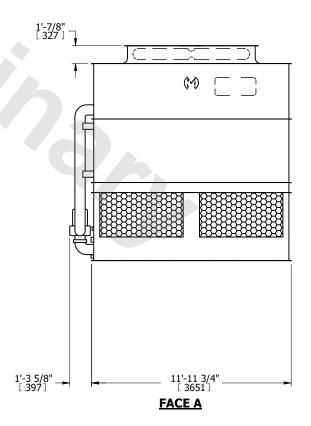
DWG. # REV. WB3091210-DRC-ST DATE 9/7/2025 SERIAL #

- 1. (M)- FAN MOTOR LOCATION
- 2. HEAVIEST SECTION IS UPPER SECTION
- 3. MPT DENOTES MALE PIPE THREAD FPT DENOTES FEMALE PIPE THREAD BFW DENOTES BEVELED FOR WELDING **GVD DENOTES GROOVED** FLG DENOTES FLANGE PE DENOTES PLAIN END
- 4. +UNIT WEIGHT DOES NOT INCLUDE ACCESSORIES (SEE ACCESSORY DRAWINGS)
- 5. MAKE-UP WATER PRESSURE 20 psi MIN [137 kPa], 50 psi MAX [344 kPa]
- 6. *-APPROXIMATE DIMENSIONS DO NOT USE FOR PRE-FABRICATION OF CONNECTING
- 7. 3/4" [19mm] DIA. MOUNTING HOLES. REFER TO RECOMMENDED STEEL SUPPORT DRAWING.
- 8. DIMENSIONS LISTED AS FOLLOWS: **ENGLISH FT-IN** METRIC [mm]



FACE A





SHIPPING 13230 lbs+ [6005] kg+ WEIGHT

OPERATING WEIGHT

17530 lbs+ [7955] kg+

HEAVIEST SECTION WEIGHT

11430 lbs+ [5185] kg+

NO. OF SHIPPING SECTIONS

DRAWN BY: SLR