UNIT	CONDENSER	
MODEL #	ATC-879E	SCALE NTS

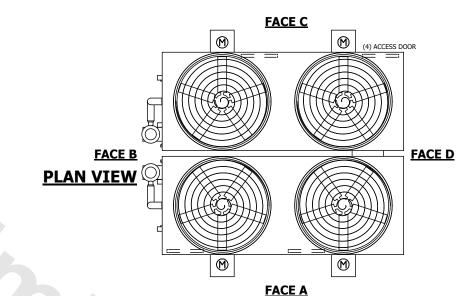
## EVAPCO, INC. Evapeo

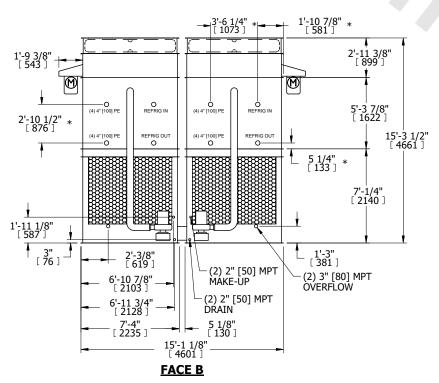
DWG. # CW4C141810-DRA-ST SERIAL #

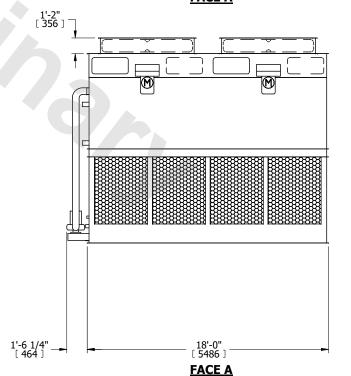
DATE 8/29/2025

REV.

- 1. (M)- FAN MOTOR LOCATION
- 2. HEAVIEST SECTION IS FAN/CASING SECTION
- 3. MPT DENOTES MALE PIPE THREAD FPT DENOTES FEMALE PIPE THREAD BFW DENOTES BEVELED FOR WELDING **GVD DENOTES GROOVED** FLG DENOTES FLANGE PE DENOTES PLAIN END
- 4. +UNIT WEIGHT DOES NOT INCLUDE ACCESSORIES (SEE ACCESSORY DRAWINGS)
- 5. MAKE-UP WATER PRESSURE 20 psi MIN [137 kPa], 50 psi MAX [344 kPa]
- 6. \*-APPROXIMATE DIMENSIONS DO NOT USE FOR PRE-FABRICATION OF CONNECTING
- 7. 3/4" [19mm] DIA. MOUNTING HOLES. REFER TO RECOMMENDED STEEL SUPPORT DRAWING.
- 8. DIMENSIONS LISTED AS FOLLOWS: **ENGLISH FT-IN** METRIC [mm]







**SHIPPING** 50540 lbs+ [22925] kg+ WEIGHT

OPERATING WEIGHT

55120 lbs+ [25005] kg+

HEAVIEST SECTION WEIGHT

19470 lbs+ [8835] kg+

NO. OF SHIPPING SECTIONS

DRAWN BY:

TAM