UNIT COOLING TOWER		VER
MODEL #	AT 29-3J18	SCALE NTS

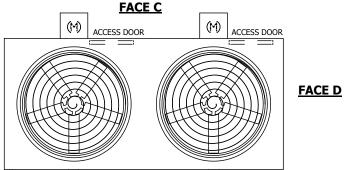
EVAPCO, INC. Evapco

DWG. # REV. T3091836-DRE-ST DATE 8/28/2025 SERIAL #

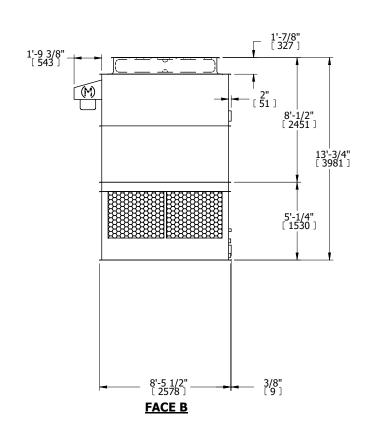
NOTES:

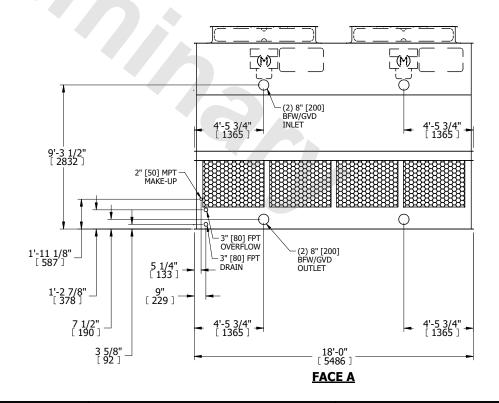
- 1. (M)- FAN MOTOR LOCATION
- 2. HÉAVIEST SECTION IS UPPER SECTION
- 3. MPT DENOTES MALE PIPE THREAD FPT DENOTES FEMALE PIPE THREAD BFW DENOTES BEVELED FOR WELDING **GVD DENOTES GROOVED**
- FLG DENOTES FLANGE
- 4. +UNIT WEIGHT DOES NOT INCLUDE ACCESSORIES (SEE ACCESSORY DRAWINGS)
- 5. MAKE-UP WATER PRESSURE 20 psi MIN [137 kPa], 50 psi MAX [344 kPa]
- 6. 3/4" [19MM] DIA. MOUNTING HOLES. REFER TO RECOMENDED STEEL SUPPORT DRAWING.
- 7. DIMENSIONS LISTED AS FOLLOWS: **ENGLISH FT-IN** [METRIC] [mm]





FACE A





SHIPPING OPERATING HEAVIEST SECTION 8920 lbs+ [4050] kg+ 14810 lbs+ [6720] kg+ WEIGHT WEIGHT WEIGHT

6100 lbs+ [2770] kg+

NO. OF SHIPPING SECTIONS

DRAWN BY: JLG