UNIT COOLING TOWER		WER
MODEL #	AT 29-4K18	SCALE NTS

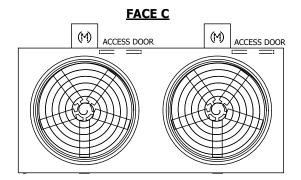
EVAPCO, INC. Evapeo

DWG. # T3091848-DRE-ST REV. SERIAL # DATE 8/30/2025

NOTES:

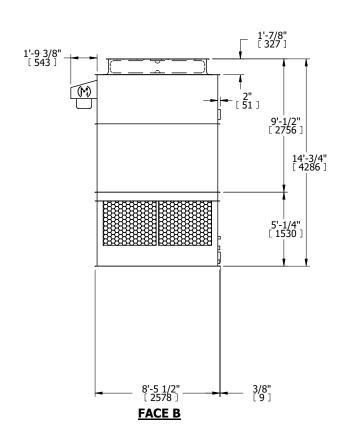
- 1. (M)- FAN MOTOR LOCATION
- 2. HEAVIEST SECTION IS UPPER SECTION
- 3. MPT DENOTES MALE PIPE THREAD FPT DENOTES FEMALE PIPE THREAD BFW DENOTES BEVELED FOR WELDING GVD DENOTES GROOVED FLG DENOTES FLANGE
- 4. +UNIT WEIGHT DOES NOT INCLUDE ACCESSORIES (SEE ACCESSORY DRAWINGS)
- 5. MAKE-UP WATER PRESSURE 20 psi MIN [137 kPa], 50 psi MAX [344 kPa]
- 6. 3/4" [19MM] DIA. MOUNTING HOLES. REFER TO RECOMENDED STEEL SUPPORT DRAWING.
- 7. DIMENSIONS LISTED AS FOLLOWS: ENGLISH FT-IN [METRIC] [mm]

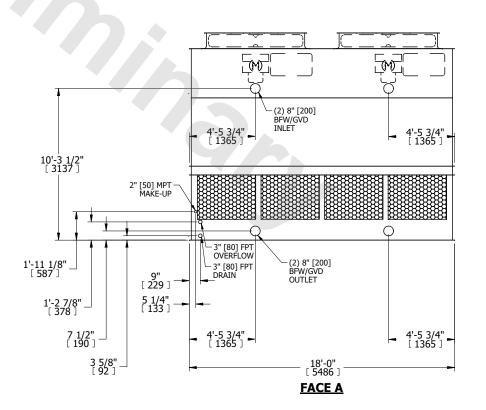




FACE D

FACE A





SHIPPING WEIGHT 9600 lbs+ [4355] kg+ OPERATING WEIGHT 15490 lbs+ [7030] kg+ HEAVIEST SECTION WEIGHT 6780 lbs+ [3080] kg+ NO. OF SHIPPING SECTIONS 2 DRAWN BY: JLG