UNIT	COOLING TO	WER
MODEL #	AT 29-3L28	SCALE NTS

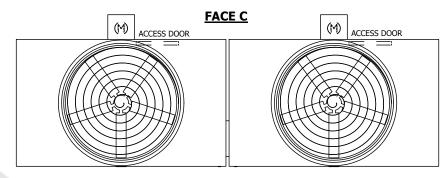
EVAPCO, INC. Evapeo

DWG. # T3092836-DRD-ST REV. SERIAL # DATE 8/29/2025

NOTES:

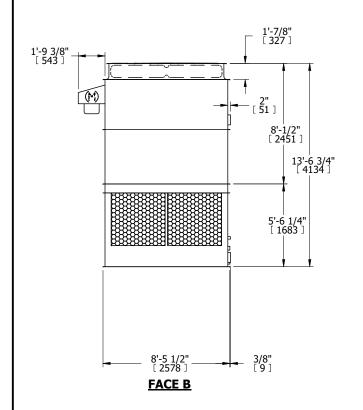
- 1. (M)- FAN MOTOR LOCATION
- 2. HÉAVIEST SECTION IS UPPER SECTION
- 3. MPT DENOTES MALE PIPE THREAD FPT DENOTES FEMALE PIPE THREAD BFW DENOTES BEVELED FOR WELDING GVD DENOTES GROOVED FLG DENOTES FLANGE
- 4. +UNIT WEIGHT DOES NOT INCLUDE ACCESSORIES (SEE ACCESSORY DRAWINGS)
- 5. MAKE-UP WATER PRESSURE 20 psi MIN [137 kPa], 50 psi MAX [344 kPa]
- 6. 3/4" [19MM] DIA. MOUNTING HOLES. REFER TO RECOMENDED STEEL SUPPORT DRAWING.
- 7. DIMENSIONS LISTED AS FOLLOWS: ENGLISH FT-IN [METRIC] [mm]

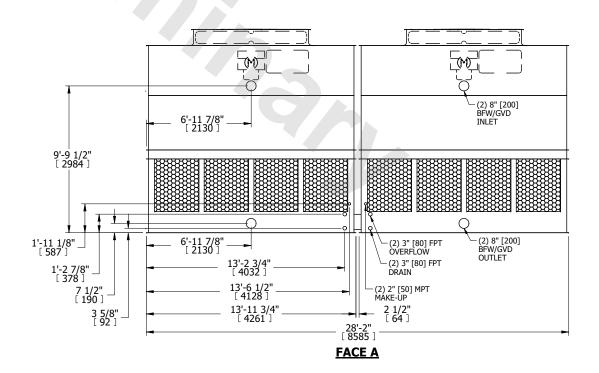
FACE B
PLAN VIEW



FACE D

FACE A





 SHIPPING WEIGHT
 12800 lbs+ [5810] kg+
 OPERATING WEIGHT
 21820 lbs+ [9900] kg+
 HEAVIEST SECTION WEIGHT
 4260 lbs+ [1935] kg+
 NO. OF SHIPPING SECTIONS WEIGHT
 4
 DRAWN BY: JLG