UNIT	COOLING TOWER				
MODEL #	AT 112-2M18	SCALE NTS			

EVAPCO, INC. Evapeo

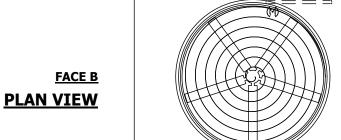
DWG. #	T3121824-DRE-ST	REV.	-
SERIAL #		DATE	8/8/2025

NOTES:

- 1. (M)- FAN MOTOR LOCATION
- 2. HÉAVIEST SECTION IS UPPER SECTION
- 3. MPT DENOTES MALE PIPE THREAD
 FPT DENOTES FEMALE PIPE THREAD
 BFW DENOTES BEVELED FOR WELDING
 GVD DENOTES GROOVED
 FLG DENOTES FLANGE
- 4. +UNIT WEIGHT DOES NOT INCLUDE ACCESSORIES (SEE ACCESSORY DRAWINGS)
- 5. MAKE-UP WATER PRESSURE 20 psi MIN [137 kPa], 50 psi MAX [344 kPa]
- 6. 3/4" [19MM] DIA. MOUNTING HOLES. REFER TO RECOMMENDED STEEL SUPPORT DRAWING
- 7. DIMENSIONS LISTED AS FOLLOWS: ENGLISH FT-IN [METRIC] [mm]

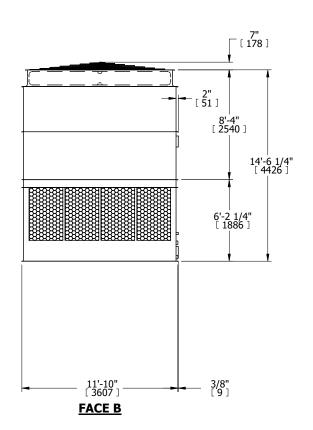


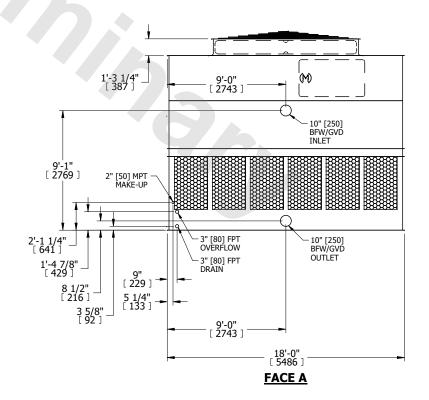
ACCESS DOOR



FACE D

FACE A





SHIPPING WEIGHT 10820 lbs+ [4910] kg+ OPERATING WEIGHT 20090 lbs+ [9115] kg+ HEAVIEST SECTION WEIGHT 6920 lbs+ [3140] kg+ NO. OF SHIPPING SECTIONS 2 DRAWN BY: KDS