UNIT COOLING TOWER		VER
MODEL #	AT 312-3L54	SCALE NTS

EVAPCO, INC. Evapeo

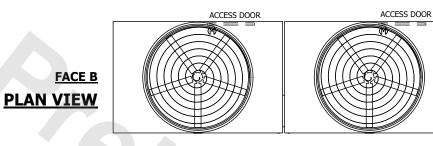
DWG. # T3125436-DRD-ST REV. SERIAL # DATE 9/1/2025

ACCESS DOOR

NOTES:

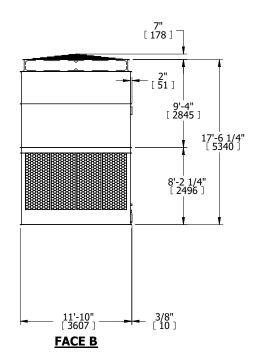
- 1. (M)- FAN MOTOR LOCATION
- 2. HEAVIEST SECTION IS UPPER SECTION
- 3. MPT DENOTES MALE PIPE THREAD FPT DENOTES FEMALE PIPE THREAD BFW DENOTES BEVELED FOR WELDING GVD DENOTES GROOVED FLG DENOTES FLANGE
- 4. +UNIT WEIGHT DOES NOT INCLUDE ACCESSORIES (SEE ACCESSORY DRAWINGS)
- 5. MAKE-UP WATER PRESSURE 20 psi MIN [137 kPa], 50 psi MAX [344 kPa]
- 6. 3/4" [19MM] DIA. MOUNTING HOLES.
 REFER TO RECOMMENDED STEEL SUPPORT
 DRAWING
- 7. DIMENSIONS LISTED AS FOLLOWS: ENGLISH FT-IN [METRIC] [mm]

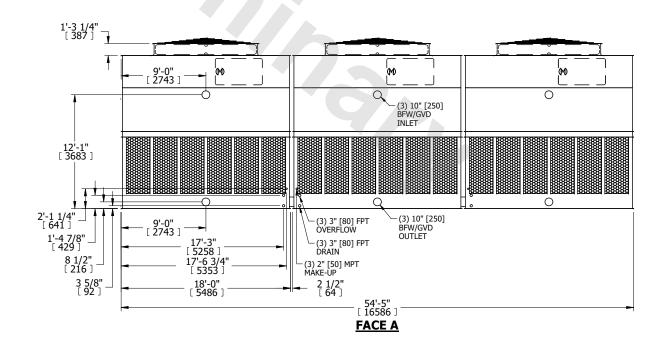
FACE C



FACE D

FACE A





SHIPPING WEIGHT 35310 lbs+ [16020] kg+ OPERATING WEIGHT 63120 lbs+ [28635] kg+ HEAVIEST SECTION WEIGHT 7590 lbs+ [3445] kg+ NO. OF SHIPPING SECTIONS 6 DRAWN BY: KDS