UNIT	COOLING TOWER	
MODEL #	AT 424-4P36	SCALE NTS

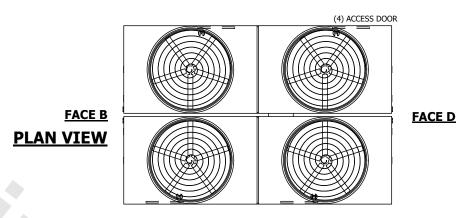
EVAPCO, INC. Evapeo

## NOTES:

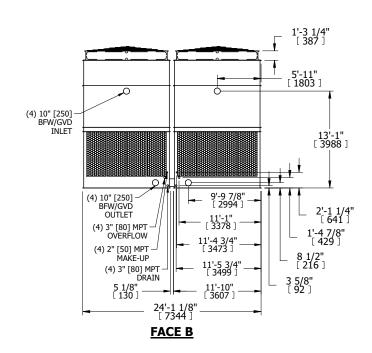
- 1. (M)- FAN MOTOR LOCATION
- 2. HÉAVIEST SECTION IS UPPER SECTION
- 3. MPT DENOTES MALE PIPE THREAD FPT DENOTES FEMALE PIPE THREAD BFW DENOTES BEVELED FOR WELDING GVD DENOTES GROOVED FLG DENOTES FLANGE
- 4. +UNIT WEIGHT DOES NOT INCLUDE ACCESSORIES (SEE ACCESSORY DRAWINGS)
- 5. MAKE-UP WATER PRESSURE 20 psi MIN [137 kPa], 50 psi MAX [344 kPa]
- 6. 3/4" [19MM] DIA. MOUNTING HOLES. REFER TO RECOMENDED STEEL SUPPORT DRAWING.
- 7. DIMENSIONS LISTED AS FOLLOWS: ENGLISH FT-IN

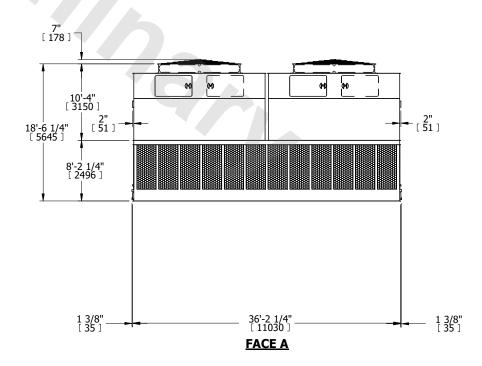
[METRIC] [mm]

## **FACE C**









SHIPPING WEIGHT 52520 lbs+ [23825] kg+ OPERATING WEIGHT 89220 lbs+ [40470] kg+ HEAVIEST SECTION WEIGHT 8870 lbs+ [4025] kg+ NO. OF SHIPPING SECTIONS 6 DRAWN BY: KDS