UNIT	T COOLING TOWER	
MODEL #	AT 228-4P24	SCALE NTS

EVAPCO, INC. EVAPCO

HEAVIEST SECTION

WEIGHT

DWG. # T4282448-DRA-ST REV. SERIAL # DATE 8/21/2025

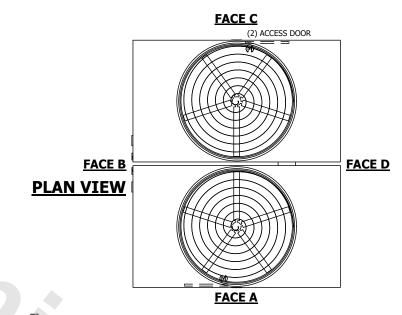
DRAWN BY: MER

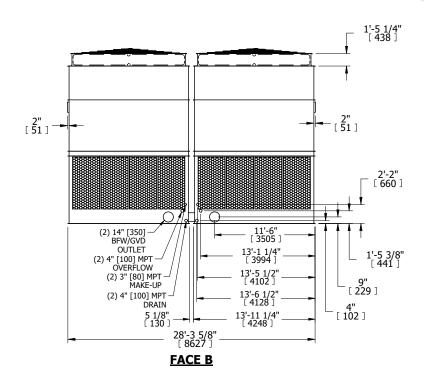
NOTES:

SHIPPING

WEIGHT

- 1. (M)- FAN MOTOR LOCATION
- 2. HÉAVIEST SECTION IS UPPER SECTION
- 3. MPT DENOTES MALE PIPE THREAD
 FPT DENOTES FEMALE PIPE THREAD
 BFW DENOTES BEVELED FOR WELDING
 GVD DENOTES GROOVED
 FLG DENOTES FLANGE
 PE DENOTES PLAIN END
- 4. +UNIT WEIGHT DOES NOT INCLUDE ACCESSORIES (SEE ACCESSORY DRAWINGS)
- 5. MAKE-UP WATER PRESSURE 20 psi MIN [137 kPa], 50 psi MAX [344 kPa]
- 3/4" [19MM] DIA. MOUNTING HOLES.
 REFER TO RECOMMENDED STEEL SUPPORT DRAWING
- 7. DIMENSIONS LISTED AS FOLLOWS: ENGLISH FT-IN [METRIC] [mm]



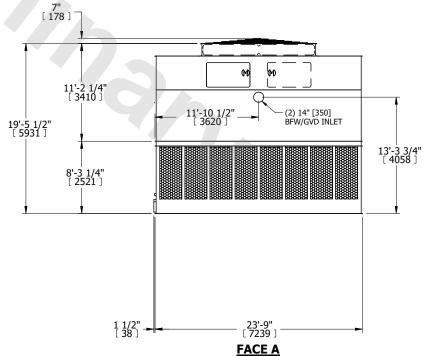


OPERATING

WEIGHT

70600 lbs+ [32025] kg+

37960 lbs+ [17220] kg+



13420 lbs+ [6090] kg+

NO. OF SHIPPING SECTIONS