UNIT	UNIT COOLING TOWER				
MODEL #	AT 110-3N18	SCALE NTS			

EVAPCO, INC. Evapeo

FACE B

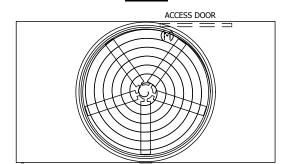
PLAN VIEW

WG. #	T3TM1836-DRD-ST	REV.	-
ERIAL #		DATE	8/1/2025

NOTES:

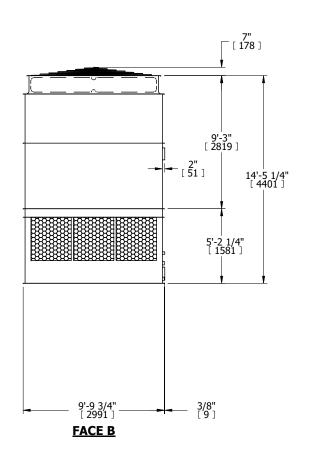
- 1. (M)- FAN MOTOR LOCATION
 2. HEAVIEST SECTION IS UPPER SECTION
- 3. MPT DENOTES MALE PIPE THREAD FPT DENOTES FEMALE PIPE THREAD BFW DENOTES BEVELED FOR WELDING GVD DENOTES GROOVED
- FLG DENOTES FLANGE 4. +UNIT WEIGHT DOES NOT INCLUDE
- ACCESSORIES (SEE ACCESSORY DRAWINGS) 5. MAKE-UP WATER PRESSURE 20 psi MIN [137 kPa], 50 psi MAX [344 kPa]
- 6. 3/4" [19MM] DIA. MOUNTING HOLES. REFER TO RECOMENDED STEEL SUPPORT DRAWING.
- 7. DIMENSIONS LISTED AS FOLLOWS: **ENGLISH FT-IN** [METRIC] [mm]

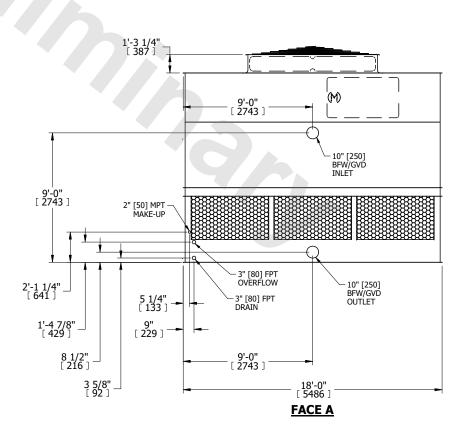
FACE C



FACE D

FACE A





SHIPPING WEIGHT

10400 lbs+ [4720] kg+

OPERATING WEIGHT

18000 lbs+ [8165] kg+

HEAVIEST SECTION WEIGHT

6850 lbs+ [3110] kg+

NO. OF SHIPPING SECTIONS

DRAWN BY: JLG