UNIT	COOLING TOWER	
MODEL #	AT 210-3J24	SCALE NTS

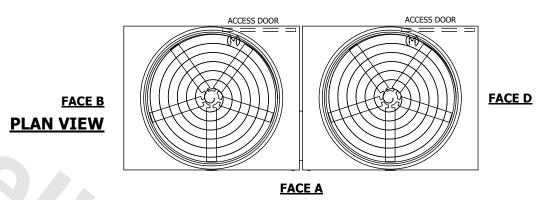
EVAPCO, INC. Evapco

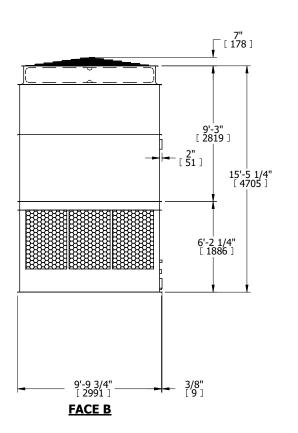
DWG. # T3TM2436-DRD-ST REV. 
SERIAL # DATE 9/3/2025

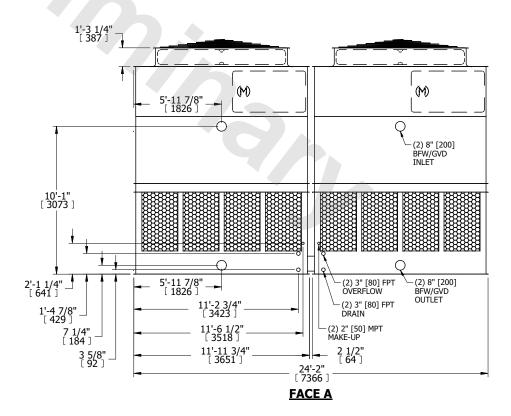
## NOTES:

- 1. (M)- FAN MOTOR LOCATION
- 2. HEAVIEST SECTION IS UPPER SECTION
- 3. MPT DENOTES MALE PIPE THREAD FPT DENOTES FEMALE PIPE THREAD BFW DENOTES BEVELED FOR WELDING GVD DENOTES GROOVED FLG DENOTES FLANGE
- 4. +UNIT WEIGHT DOES NOT INCLUDE ACCESSORIES (SEE ACCESSORY DRAWINGS)
- 5. MAKE-UP WATER PRESSURE 20 psi MIN [137 kPa], 50 psi MAX [344 kPa]
- 6. 3/4" [19MM] DIA. MOUNTING HOLES.
  REFER TO RECOMMENDED STEEL SUPPORT
  DRAWING
- 7. DIMENSIONS LISTED AS FOLLOWS: ENGLISH FT-IN [METRIC] [mm]

## FACE C







SHIPPING WEIGHT 14380 lbs+ [6525] kg+ OPERATING WEIGHT

24300 lbs+ [11025] kg+

HEAVIEST SECTION WEIGHT

4750 lbs+ [2155] kg+

NO. OF SHIPPING SECTIONS

DRAWN BY: KDS