UNIT	COOLING TOV	VER
MODEL #	AT 210-3K36	SCALE NTS



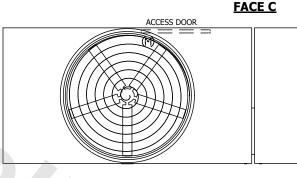
DWG. # T3TM2C36-DRD-ST REV. SERIAL # DATE 8/30/2025

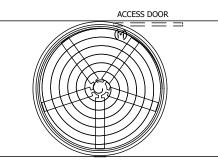
## NOTES:

- 1. (M)- FAN MOTOR LOCATION
- 2. HEAVIEST SECTION IS UPPER SECTION
- 3. MPT DENOTES MALE PIPE THREAD FPT DENOTES FEMALE PIPE THREAD BFW DENOTES BEVELED FOR WELDING GVD DENOTES GROOVED FLG DENOTES FLANGE
- 4. +UNIT WEIGHT DOES NOT INCLUDE ACCESSORIES (SEE ACCESSORY DRAWINGS)
- 5. MAKE-UP WATER PRESSURE 20 psi MIN [137 kPa], 50 psi MAX [344 kPa]
- 6. 3/4" [19MM] DIA. MOUNTING HOLES. REFER TO RECOMENDED STEEL SUPPORT DRAWING.
- 7. DIMENSIONS LISTED AS FOLLOWS: ENGLISH FT-IN

[METRIC] [mm]

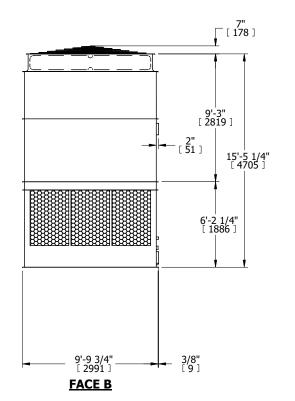


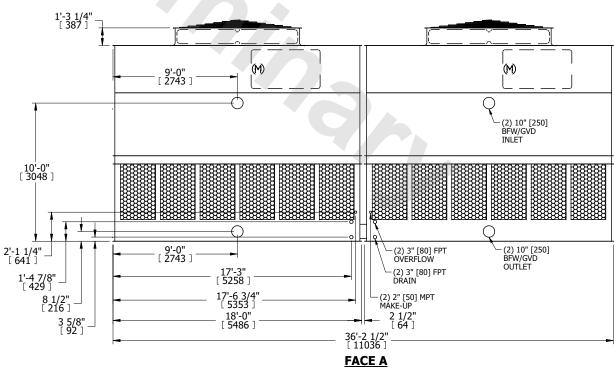




**FACE D** 

## **FACE A**





SHIPPING 20060 lbs+ [9100] kg+ WEIGHT

OPERATING WEIGHT

35260 lbs+ [15995] kg+

HEAVIEST SECTION WEIGHT

6450 lbs+ [2930] kg+

NO. OF SHIPPING SECTIONS

DRAWN BY: JLG