UNIT COOLING TOWER

MODEL # AT 220-4M12 SCALE NTS

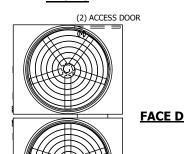
EVAPCO, INC. Evapco

DWG. # T36M1248-DRF-ST REV. SERIAL # DATE 8/15/2025

NOTES:

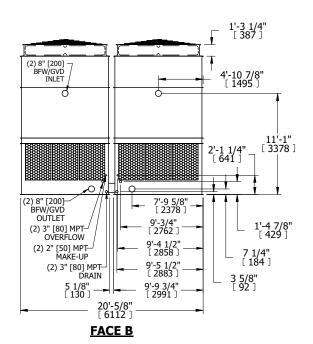
- 1. (M)- FAN MOTOR LOCATION
- 2. HÉAVIEST SECTION IS UPPER SECTION
- 3. MPT DENOTES MALE PIPE THREAD FPT DENOTES FEMALE PIPE THREAD BFW DENOTES BEVELED FOR WELDING GVD DENOTES GROOVED FLG DENOTES FLANGE
- 4. +UNIT WEIGHT DOES NOT INCLUDE ACCESSORIES (SEE ACCESSORY DRAWINGS)
- 5. MAKE-UP WATER PRESSURE 20 psi MIN [137 kPa], 50 psi MAX [344 kPa]
- 6. 3/4" [19MM] DIA. MOUNTING HOLES. REFER TO RECOMENDED STEEL SUPPORT DRAWING.
- 7. DIMENSIONS LISTED AS FOLLOWS: ENGLISH FT-IN [METRIC] [mm]

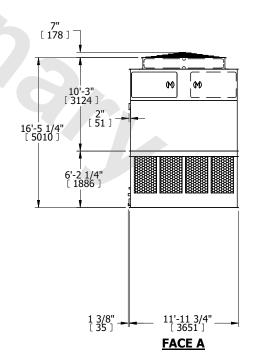




FACE B
PLAN VIEW

FACE A





SHIPPING WEIGHT 15640 lbs+ [7095] kg+ OPERATING WEIGHT

TING 25560 lbs+ [11595] kg+

HEAVIEST SECTION WEIGHT

5370 lbs+ [2440] kg+

NO. OF SHIPPING SECTIONS

DRAWN BY: JLG