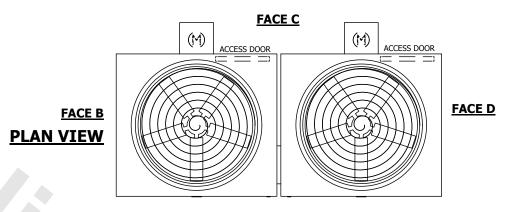
UNIT	COOLING TO	WER
MODEL #	AT 28-2H17	SCALE NTS

EVAPCO, INC. Evapeo

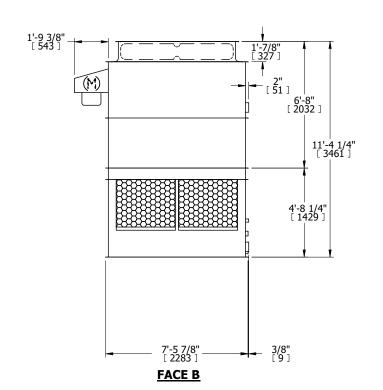
DWG. # T3071724-DRD-ST REV. SERIAL # DATE 8/25/2025

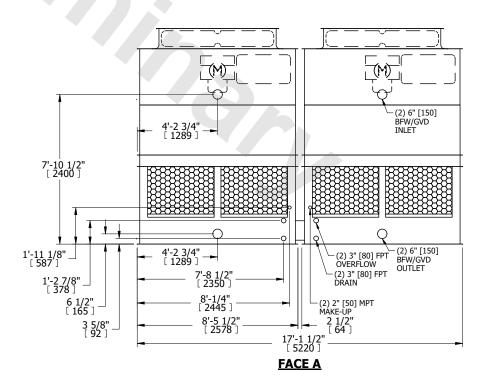
NOTES:

- 1. (M)- FAN MOTOR LOCATION
- 2. HÉAVIEST SECTION IS UPPER SECTION
- 3. MPT DENOTES MALE PIPE THREAD FPT DENOTES FEMALE PIPE THREAD BFW DENOTES BEVELED FOR WELDING GVD DENOTES GROOVED FLG DENOTES FLANGE
- 4. +UNIT WEIGHT DOES NOT INCLUDE ACCESSORIES (SEE ACCESSORY DRAWINGS)
- 5. MAKE-UP WATER PRESSURE 20 psi MIN [137 kPa], 50 psi MAX [344 kPa]
- 6. 3/4" [19MM] DIA. MOUNTING HOLES. REFER TO RECOMENDED STEEL SUPPORT DRAWING.
- 7. DIMENSIONS LISTED AS FOLLOWS: ENGLISH FT-IN [METRIC] [mm]



FACE A





 SHIPPING WEIGHT
 7260 lbs+ [3295] kg+
 OPERATING WEIGHT
 12100 lbs+ [5490] kg+
 HEAVIEST SECTION WEIGHT
 2320 lbs+ [1055] kg+
 NO. OF SHIPPING SECTIONS WEIGHT
 4
 DRAWN BY: JLG