UNIT	COOLING TOWER	
MODEL #	AT 312-2N60	SCALE NTS

EVAPCO, INC. Evapeo

DWG. #	T3126024-DRD-ST	REV.
SERIAL #		DATE 9/6/2025

## NOTES:

**SHIPPING** 

WEIGHT

- 1. (M)- FAN MOTOR LOCATION
- 2. HÉAVIEST SECTION IS UPPER SECTION
- 3. MPT DENOTES MALE PIPE THREAD
  FPT DENOTES FEMALE PIPE THREAD
  BFW DENOTES BEVELED FOR WELDING
  GVD DENOTES GROOVED
  FLG DENOTES FLANGE
- 4. +UNIT WEIGHT DOES NOT INCLUDE ACCESSORIES (SEE ACCESSORY DRAWINGS)
- 5. MAKE-UP WATER PRESSURE 20 psi MIN [137 kPa], 50 psi MAX [344 kPa]
- 6. 3/4" [19MM] DIA. MOUNTING HOLES.

  REFER TO RECOMMENDED STEEL SUPPORT PLAN VIEW

  PLAN VIEW
- 7. DIMENSIONS LISTED AS FOLLOWS: ENGLISH FT-IN [METRIC] [mm]

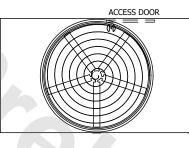
FACE B

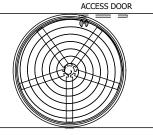
**OPERATING** 

WEIGHT

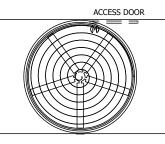
67350 lbs+ [30550] kg+

36150 lbs+ [16400] kg+





**FACE C** 



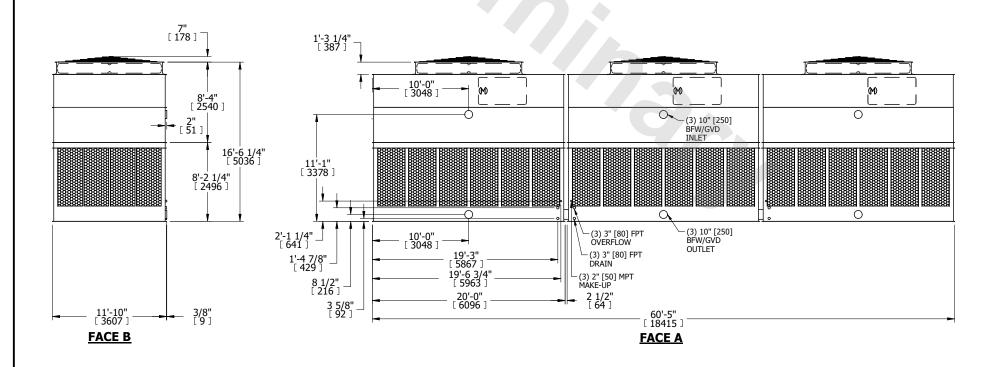
**FACE D** 

DRAWN BY: KDS

NO. OF SHIPPING SECTIONS

FACE A

7630 lbs+ [3465] kg+



HEAVIEST SECTION

WEIGHT