UNIT	COOLING TOWER	
MODEL #	AT 110-4L18	SCALE NTS

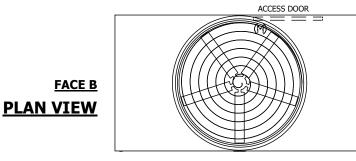
EVAPCO, INC. Evapeo

DWG. # T3TM1848-DRD-ST REV. SERIAL # DATE 8/2/2025

NOTES:

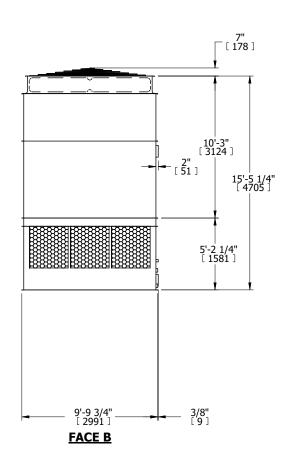
- 1. (M)- FAN MOTOR LOCATION
- 2. HEAVIEST SECTION IS UPPER SECTION
- 3. MPT DENOTES MALE PIPE THREAD FPT DENOTES FEMALE PIPE THREAD BFW DENOTES BEVELED FOR WELDING GVD DENOTES GROOVED FLG DENOTES FLANGE
- 4. +UNIT WEIGHT DOES NOT INCLUDE ACCESSORIES (SEE ACCESSORY DRAWINGS)
- 5. MAKE-UP WATER PRESSURE 20 psi MIN [137 kPa], 50 psi MAX [344 kPa]
- 6. 3/4" [19MM] DIA. MOUNTING HOLES. REFER TO RECOMMENDED STEEL SUPPORT DRAWING
- 7. DIMENSIONS LISTED AS FOLLOWS: ENGLISH FT-IN [METRIC] [mm]

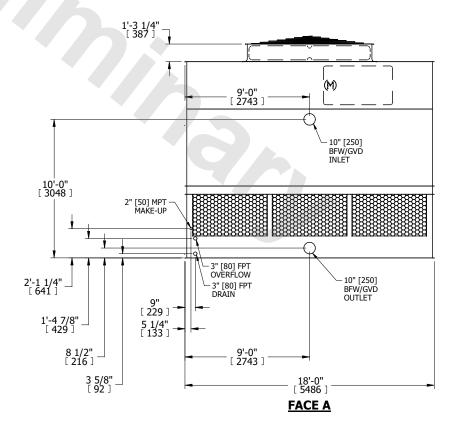
FACE C



FACE D

FACE A





SHIPPING WEIGHT 10680 lbs+ [4845] kg+ OPERATING WEIGHT 18280 lbs+ [8295] kg+ HEAVIEST SECTION WEIGHT 7130 lbs+ [3235] kg+ NO. OF SHIPPING SECTIONS 2 DRAWN BY: KDS