UNIT	COOLING TOWER		
MODEL #	AT 110-3I18	SCALE NTS	

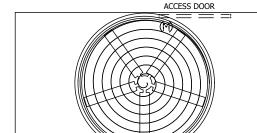
EVAPCO, INC. Evapeo

WG. #	T3TM1836-DRD-ST	REV.
ERIAL #		DATE 9/10/2025

NOTES:

- 1. (M)- FAN MOTOR LOCATION
 2. HEAVIEST SECTION IS UPPER SECTION
- 3. MPT DENOTES MALE PIPE THREAD FPT DENOTES FEMALE PIPE THREAD BFW DENOTES BEVELED FOR WELDING GVD DENOTES GROOVED FLG DENOTES FLANGE
- 4. +UNIT WEIGHT DOES NOT INCLUDE ACCESSORIES (SEE ACCESSORY DRAWINGS)
- 5. MAKE-UP WATER PRESSURE 20 psi MIN [137 kPa], 50 psi MAX [344 kPa]
- 6. 3/4" [19MM] DIA. MOUNTING HOLES. REFER TO RECOMENDED STEEL SUPPORT DRAWING.
- 7. DIMENSIONS LISTED AS FOLLOWS: **ENGLISH FT-IN** [METRIC] [mm]



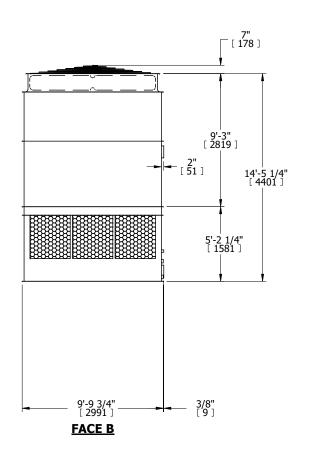


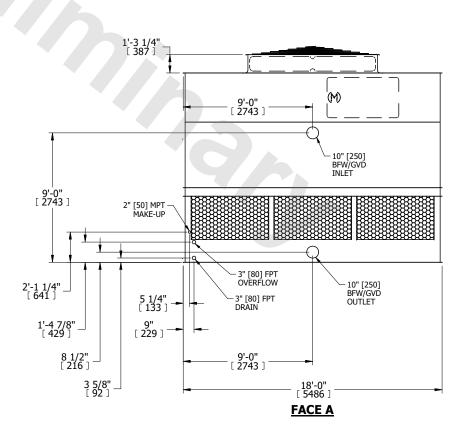
FACE D

PLAN VIEW

FACE B

FACE A





SHIPPING 9880 lbs+ [4485] kg+ WEIGHT

OPERATING WEIGHT

17480 lbs+ [7930] kg+

HEAVIEST SECTION WEIGHT

6330 lbs+ [2875] kg+

NO. OF SHIPPING SECTIONS

DRAWN BY: JLG