UNIT	COOLING TOWER	
MODEL #	AT 110-4I12	SCALE NTS

EVAPCO, INC. Evapeo

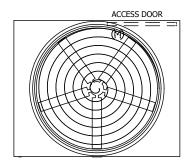
DWG. # T3TM1248-DRD-ST REV. SERIAL # DATE 8/1/2025

NOTES:

- 1. (M)- FAN MOTOR LOCATION
- 2. HÉAVIEST SECTION IS UPPER SECTION
- 3. MPT DENOTES MALE PIPE THREAD
 FPT DENOTES FEMALE PIPE THREAD
 BFW DENOTES BEVELED FOR WELDING
 GVD DENOTES GROOVED
 FLG DENOTES FLANGE
- 4. +UNIT WEIGHT DOES NOT INCLUDE ACCESSORIES (SEE ACCESSORY DRAWINGS)
- 5. MAKE-UP WATER PRESSURE 20 psi MIN [137 kPa], 50 psi MAX [344 kPa]
- 6. 3/4" [19MM] DIA. MOUNTING HOLES. REFER TO RECOMENDED STEEL SUPPORT DRAWING.
- 7. DIMENSIONS LISTED AS FOLLOWS: ENGLISH FT-IN [METRIC] [mm]

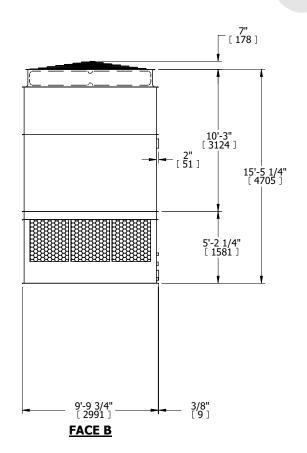
FACE C

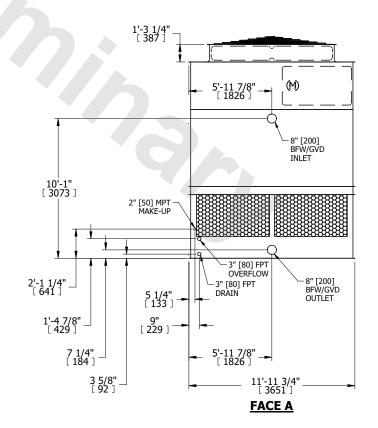
FACE B
PLAN VIEW



FACE D

FACE A





SHIPPING WEIGHT 7520 lbs+ [3415] kg+ OPERATING WEIGHT 12480 lbs+ [5665] kg+ HEAVIEST SECTION WEIGHT 5100 lbs+ [2315] kg+ NO. OF SHIPPING SECTIONS 2 DRAWN BY: JLG