UNIT	COOLING TOWER	
MODEL #	AT 19-4H12	SCALE NTS

EVAPCO, INC. Evapeo

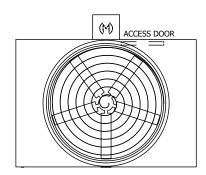
DWG. #	T3091248-DRD-ST	REV
SERIAL #		DATE 9/11/2025

## NOTES:

- 1. (M)- FAN MOTOR LOCATION
- 2. HÉAVIEST SECTION IS UPPER SECTION
- 3. MPT DENOTES MALE PIPE THREAD FPT DENOTES FEMALE PIPE THREAD BFW DENOTES BEVELED FOR WELDING GVD DENOTES GROOVED FLG DENOTES FLANGE
- 4. +UNIT WEIGHT DOES NOT INCLUDE
  - ACCESSORIES (SEE ACCESSORY DRAWINGS)
- 5. MAKE-UP WATER PRESSURE 20 psi MIN [137 kPa], 50 psi MAX [344 kPa]
- 6. 3/4" [19MM] DIA. MOUNTING HOLES. REFER TO RECOMENDED STEEL SUPPORT DRAWING.
- 7. DIMENSIONS LISTED AS FOLLOWS: ENGLISH FT-IN [METRIC] [mm]

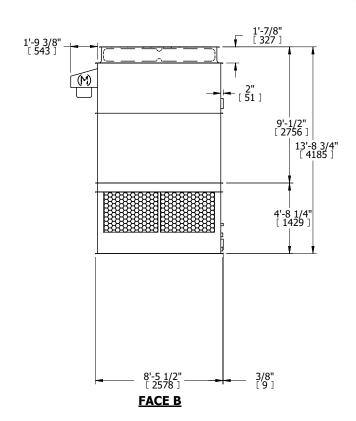


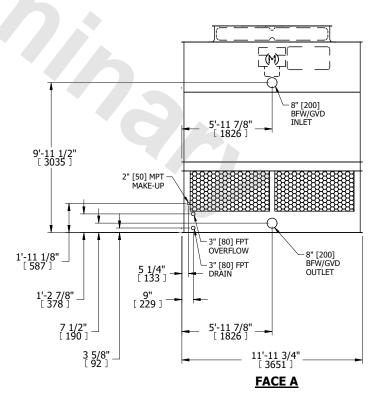
FACE B



**FACE D** 

## **FACE A**





SHIPPING WEIGHT 5940 lbs+ [2695] kg+ OPERATING WEIGHT 9800 lbs+ [4450] kg+ HEAVIEST SECTION WEIGHT 4180 lbs+ [1900] kg+ NO. OF SHIPPING SECTIONS 2 DRAWN BY: JLG