UNIT	COOLING TOWER	
MODEL #	AT 210-2J24	SCALE NTS

EVAPCO, INC. Evapeo

**FACE B** 

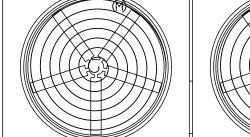
**PLAN VIEW** 

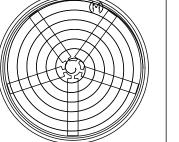
DWG. # T3TM2424-DRD-ST REV. SERIAL # DATE 9/7/2025

## NOTES:

- 1. (M)- FAN MOTOR LOCATION
- 2. HÉAVIEST SECTION IS UPPER SECTION
- 3. MPT DENOTES MALE PIPE THREAD FPT DENOTES FEMALE PIPE THREAD BFW DENOTES BEVELED FOR WELDING GVD DENOTES GROOVED FLG DENOTES FLANGE
- 4. +UNIT WEIGHT DOES NOT INCLUDE ACCESSORIES (SEE ACCESSORY DRAWINGS)
- 5. MAKE-UP WATER PRESSURE 20 psi MIN [137 kPa], 50 psi MAX [344 kPa]
- 6. 3/4" [19MM] DIA. MOUNTING HOLES. REFER TO RECOMENDED STEEL SUPPORT DRAWING.
- 7. DIMENSIONS LISTED AS FOLLOWS: ENGLISH FT-IN [METRIC] [mm]



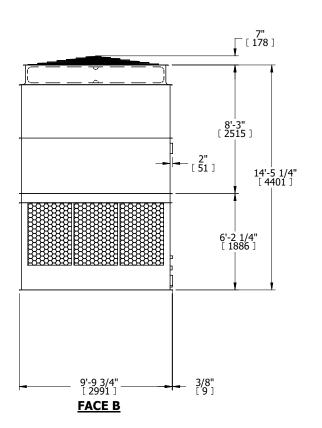


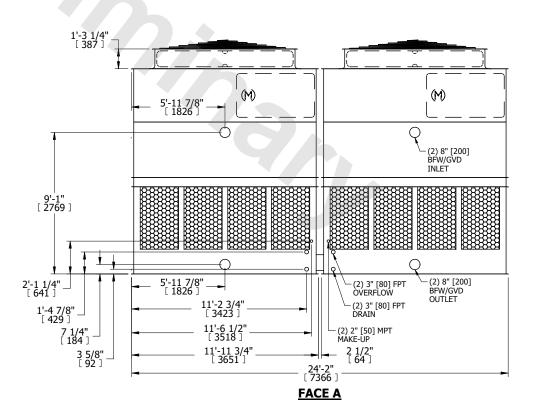


ACCESS DOOR

FACE D

**FACE A** 





SHIPPING WEIGHT 13420 lbs+ [6090] kg+

OPERATING WEIGHT

23340 lbs+ [10590] kg+

HEAVIEST SECTION WEIGHT

4270 lbs+ [1940] kg+

NO. OF SHIPPING SECTIONS

DRAWN BY: JLG