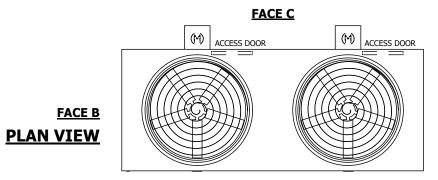
UNIT	COOLING TO	WER
MODEL #	AT 29-4G21	SCALE NTS

EVAPCO, INC. Evapeo

DWG. #	T3092148-DRE-ST	REV.
SERIAL #		DATE 8/29/2025

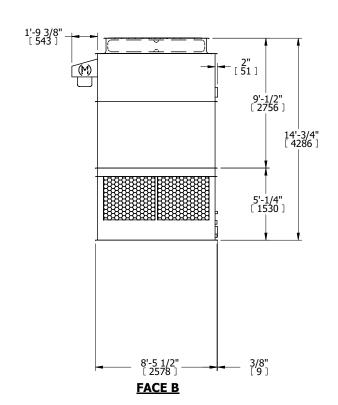
NOTES:

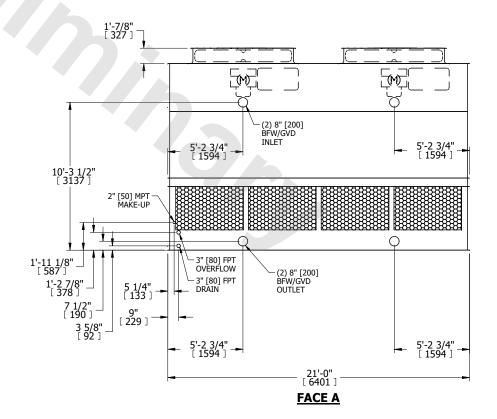
- 1. (M)- FAN MOTOR LOCATION
- 2. HEAVIEST SECTION IS UPPER SECTION
- 3. MPT DENOTES MALE PIPE THREAD FPT DENOTES FEMALE PIPE THREAD BFW DENOTES BEVELED FOR WELDING GVD DENOTES GROOVED FLG DENOTES FLANGE
- 4. +UNIT WEIGHT DOES NOT INCLUDE ACCESSORIES (SEE ACCESSORY DRAWINGS)
- 5. MAKE-UP WATER PRESSURE 20 psi MIN [137 kPa], 50 psi MAX [344 kPa]
- 6. 3/4" [19MM] DIA. MOUNTING HOLES. REFER TO RECOMENDED STEEL SUPPORT DRAWING.
- 7. DIMENSIONS LISTED AS FOLLOWS: ENGLISH FT-IN [METRIC] [mm]



FACE D

FACE A





SHIPPING WEIGHT 10590 lbs+ [4805] kg+ OPERATING WEIGHT 17530 lbs+ [7955] kg+ HEAVIEST SECTION WEIGHT 7400 lbs+ [3360] kg+ NO. OF SHIPPING SECTIONS 2 DRAWN BY: JLG