UNIT	T COOLING TOWER			
MODEL #	AT 312-2K60	SCALE NTS		

EVAPCO, INC. Evapeo

DWG. #	T3126024-DRD-ST	REV.	-
SERIAL #		DATE	9/8/2025

NOTES:

SHIPPING

WEIGHT

- 1. (M)- FAN MOTOR LOCATION
- 2. HÉAVIEST SECTION IS UPPER SECTION
- 3. MPT DENOTES MALE PIPE THREAD
 FPT DENOTES FEMALE PIPE THREAD
 BFW DENOTES BEVELED FOR WELDING
 GVD DENOTES GROOVED
 FLG DENOTES FLANGE
- 4. +UNIT WEIGHT DOES NOT INCLUDE ACCESSORIES (SEE ACCESSORY DRAWINGS)
- 5. MAKE-UP WATER PRESSURE 20 psi MIN [137 kPa], 50 psi MAX [344 kPa]
- 6. 3/4" [19MM] DIA. MOUNTING HOLES.

 REFER TO RECOMMENDED STEEL SUPPORT PLAN VIEW

 PLAN VIEW
- 7. DIMENSIONS LISTED AS FOLLOWS: ENGLISH FT-IN [METRIC] [mm]

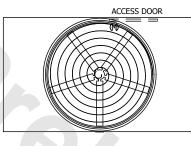
FACE B

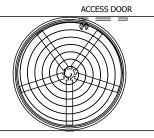
OPERATING

WEIGHT

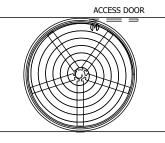
66090 lbs+ [29980] kg+

34890 lbs+ [15830] kg+





FACE C



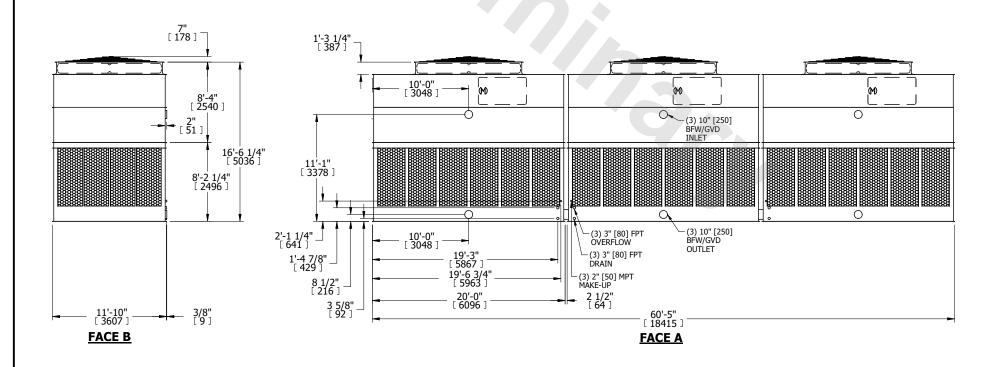
FACE D

DRAWN BY: KDS

NO. OF SHIPPING SECTIONS

FACE A

7210 lbs+ [3275] kg+



HEAVIEST SECTION

WEIGHT