UNIT COOLING TOWER		WER
MODEL #	AT 27-4K36	SCALE NTS

EVAPCO, INC. evapco



DWG. # REV. CT4C073648-DRA-ST DATE 8/25/2025 SERIAL #

DRAWN BY: MBG

NO. OF SHIPPING SECTIONS

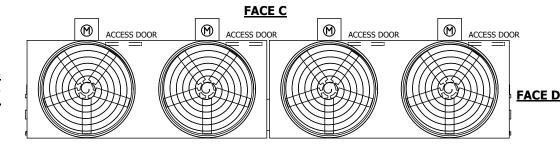
NOTES:

SHIPPING

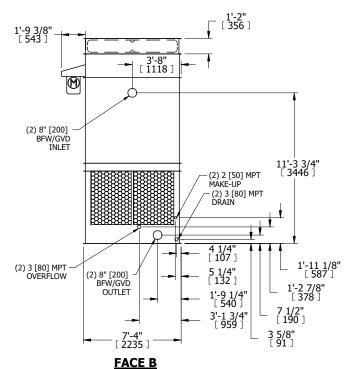
WEIGHT

- 1. (M)- FAN MOTOR LOCATION
- 2. HEAVIEST SECTION IS FAN/CASING SECTION
- 3. MPT DENOTES MALE PIPE THREAD FPT DENOTES FEMALE PIPE THREAD BFW DENOTES BEVELED FOR WELDING **GVD DENOTES GROOVED** FLG DENOTES FLANGE
- 4. +UNIT WEIGHT DOES NOT INCLUDE ACCESSORIES (SEE ACCESSORY DRAWINGS)
- 5. 3/4" [19MM] DIA. MOUNTING HOLES. REFER TO RECOMMENDED STEEL SUPPORT DRAWING
- 6. DIMENSIONS LISTED AS FOLLOWS: **ENGLISH FT-IN** [METRIC] [mm]
- 7. MAKE-UP WATER PRESSURE 20 psi MIN [137 kPa], 50 psi MAX [344 kPa]

FACE B PLAN VIEW



FACE A

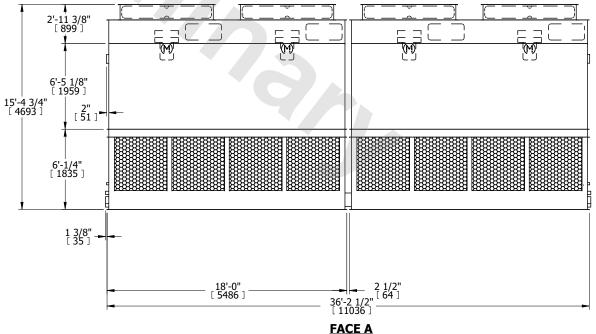


17740 lbs+ [8050] kg+

OPERATING

WEIGHT

25340 lbs+ [11495] kg+



6130 lbs+ [2785] kg+

HEAVIEST SECTION

WEIGHT