UNIT **CLOSED CIRCUIT COOLER** MODEL # NTS ATWB 4-5G6

EVAPCO, INC. Evapeo



DWG. # REV. WB3040610-DRE-ST DATE 8/26/2025 SERIAL #

## NOTES:

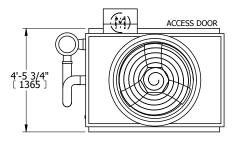
- 1. (M)- FAN MOTOR LOCATION
- 2. HÉAVIEST SECTION IS UPPER SECTION
- 3. MPT DENOTES MALE PIPE THREAD FPT DENOTES FEMALE PIPE THREAD BFW DENOTES BEVELED FOR WELDING **GVD DENOTES GROOVED** FLG DENOTES FLANGE PE DENOTES PLAIN END
- 4. +UNIT WEIGHT DOES NOT INCLUDE ACCESSORIES (SEE ACCESSORY DRAWINGS)
- 5. MAKE-UP WATER PRESSURE 20 psi MIN [137 kPa], 50 psi MAX [344 kPa]
- 6. \*-APPROXIMATE DIMENSIONS DO NOT USE FOR PRE-FABRICATION OF CONNECTING
- 7. 3/4" [19mm] DIA. MOUNTING HOLES. REFER TO RECOMMENDED STEEL SUPPORT DRAWING.
- 8. DIMENSIONS LISTED AS FOLLOWS:

**ENGLISH FT-IN** METRIC [mm]



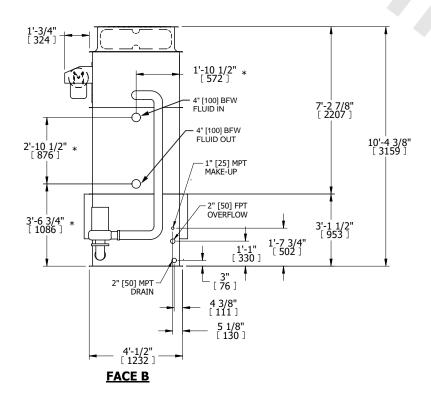
**FACE C** 

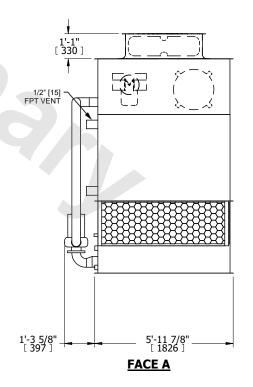
**FACE B PLAN VIEW** 



FACE D

**FACE A** 





DRAWN BY: NO. OF SHIPPING SECTIONS **SHIPPING** OPERATING HEAVIEST SECTION 3570 lbs+ [1620] kg+ 5340 lbs+ [2425] kg+ 3060 lbs+ [1390] kg+ WEIGHT WEIGHT WEIGHT