UNIT CLOSED CIRCUIT COOLER		COOLER
MODEL #	ATWB 4-3F12	SCALE NTS





WB3041206-DRE-ST

SERIAL #

DATE 8/27/2025

REV.

NOTES:

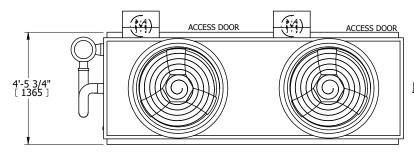
- 1. (M)- FAN MOTOR LOCATION
- 2. HÉAVIEST SECTION IS UPPER SECTION
- 3. MPT DENOTES MALE PIPE THREAD FPT DENOTES FEMALE PIPE THREAD BFW DENOTES BEVELED FOR WELDING **GVD DENOTES GROOVED** FLG DENOTES FLANGE PE DENOTES PLAIN END
- 4. +UNIT WEIGHT DOES NOT INCLUDE ACCESSORIES (SEE ACCESSORY DRAWINGS)
- 5. MAKE-UP WATER PRESSURE 20 psi MIN [137 kPa], 50 psi MAX [344 kPa]
- 6. *-APPROXIMATE DIMENSIONS DO NOT USE FOR PRE-FABRICATION OF CONNECTING
- 7. 3/4" [19mm] DIA. MOUNTING HOLES. REFER TO RECOMMENDED STEEL SUPPORT DRAWING.
- 8. DIMENSIONS LISTED AS FOLLOWS:

ENGLISH FT-IN METRIC [mm]



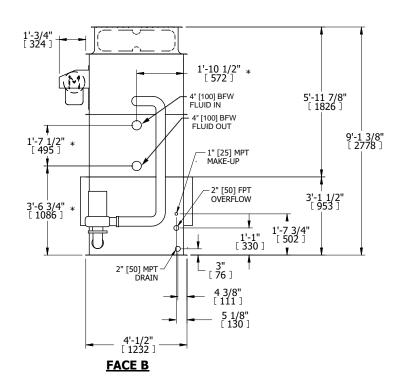
FACE C

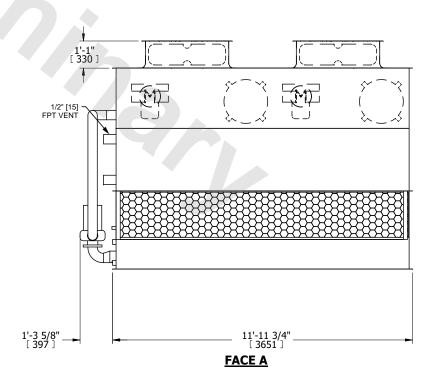
FACE B PLAN VIEW



FACE D

FACE A





SHIPPING OPERATING 4950 lbs+ [2250] kg+ 7850 lbs+ [3565] kg+ WEIGHT WEIGHT

HEAVIEST SECTION WEIGHT

4130 lbs+ [1875] kg+

NO. OF SHIPPING SECTIONS

DRAWN BY: CAF